



# RIDE HARDER WORK FASTER

# CLASS-LEADING ACCESSORY INTEGRATION

Customize The Polaris GENERAL" with a complete lineup of accessories engineered and purpose-built around your machine to elevate your experience. Polaris Engineered Accessories™ are designed with industry-exclusive technologies, and developed right alongside The Polaris GENERAL\*, guaranteeing quick, seamless installation and a perfect fit every time.

> SEE POLARIS ENGINEERED™ VIDEOS AT POLARIS.COM/GENERAL

14 STORAGE

17 POLARIS NORTHSTAR® COOLER

18 LIGHTING

TIRES & WHEELS

28 APPAREI

# **FIT FOR ACTION** THE POLARIS GENERAL" IS AVAILABLE IN FIVE MODELS

IN SIDE-BY-SIDE INNOVATION

The Polaris GENERAL" is a bold new breed of side-by-side from the world leader in off-road innovation.

leader in high performance. We combined the best of both in a single, comfortable machine to make

You know RANGER® as the world's best-selling utility machines. You know RZR® as the undisputed



POLARIS GENERAL" 1000 EPS

100 hp PROSTAR" ENGINE

STANDARD HALF DOORS ELECTRONIC POWER STEERING (EPS)

ENGINE BRAKING SYSTEM (ERS)

POLARIS" LOCK & RIDE" Pro Fit COMPATIBLE

VERSATRAC TURF MODE



POLARIS GENERAL" 1000 EPS WHITE LIGHTNING

FROM THE LEADER

the ultimate rec/utility side-by-side.

**ENGINEERED TO** 

PERFURIN

#### BASE PLUS:

AUTOMOTIVE PAINT

MATTE BLACK CAST ALUMINUM WHEELS

SPORT LOW PROFILE FRONT BUMPER POLARIS\* HD 4500 LB. WINCH



POLARIS GENERAL" 1000 EPS **HUNTER EDITION POLARIS** 

PREMIUN

#### PREMIUM PLUS:

LOCK & RIDE" GUN MOUNT/SCABBARDS

FOX® PODIUM X 2.0 QS3 SHOCKS

**DELLIYE** 

POLARIS" Lock & Ride" Pro Fit SPORT ROOF MTX\* PREMIUM SOUNDBAR

POLARIS GENERAL" 1000 EPS

TITANIUM MATTE METALLIC

CONVEX REAR VIEW MIRROR



POLARIS GENERAL"41000 EPS SILVER PEARL

### PREMIUM PLUS:

4 SEATS

PREMIUM WALKER EVANS BULB SHOCKS

27" DIRT COMMANDER 8-PLY TIRES



# 2017 **POLARIS GENERAL**" **ACCESSORIES**

П2 тваті

04 HUNT

O6 WORK

OB CAR SYSTEMS

1 WINDSHIELDS REAR PANELS

1 CAB ACCESSORIES

13 PROTECTION

24 WINCHES / PLOWS

26 GARAGE

# **GREATER CHOICE**

# **NEW FOR 2017**

Innovation never rests and neither does our drive to help you get the most out of your Polaris GENERAL<sup>™</sup>. Look for the new and top seller icons throughout the book for the latest and greatest Polaris Engineered<sup>™</sup> Accessories.

NEW TOP SELLER





# A LOCK C RIPE? Don Fix HARD COAT. A VILLE

SHOWN WITH:

AS TITLE ...

B. POLARIS° 35" LED LIGHT BAR 2880527 (LED LIGHT BAR HARNESS 2879859)

POLARIS GENERAL™ 4 1000 EPS SILVER PEARL

C. LOCK & RIDE® Pro Fit POLARIS® SPORT ROOF 2881974

**D. SPORT UPPER FRONT BUMPER** 2881525

E. EXTREME KICK-OUT STEEL CREW ROCK SLIDERS - 4 2881992

F. PRO ARMOR® WHEEL & TIRE SET: 2882390 ANALYS AMPLIFY ACCENT WHEELS WITH ATTACK TIRES

G. LOCK & RIDE® CARGO BOX 2881527

# CARRY

# INTRODUCING THE NEW POLARIS GENERAL™ 4 1000 EPS

Built with the same focus on versatility and customization, the Polaris GENERAL" 4 1000 EPS is the ultimate machine for your whole group. Tackle rough terrain and stay protected with Polaris Engineered" roofs and rock sliders developed in tandem with the all-new Polaris GENERAL" 4 1000 EPS. No matter if you're out for work or play, Polaris Engineered Accessories" will help you ride harder and work faster.






Have the power to keep going from dawn til done with Polaris GENERAL. Outfit your machine with the tools to take command of any job. Haul more cargo with a Lock & Ride. Bed Extender and Front Hood Storage Rack. Keep the cargo bed protected and clean up a breeze with a removable cargo bed mat.







# POLARIS GENERAL" 1000 EPS DELUXE TITANIUM MATTE METALLIC

#### SHOWN WITH:

A. POLARIS® 13" LED LIGHT BAR 2880530

B. FRONT HOOD STORAGE RACK 2882149 NEW

C. LOCK & RIDE® Pro Fit GLASS WINDSHIELD 2881109

D. POLARIS® 35" LED LIGHT BAR 2880527

E. LOCK & RIDE® Pro Fit PREMIUM ROOF 2881104

F. UPPER SPORT DOORS WITH POLY WINDOWS 2881092

POLARIS.COM/SHOP 7

G. CARGO BED MAT 2881933 NEW

H. LOCK & RIDE® Pro Fit GLASS REAR PANEL 2881113

I. LOCK & RIDE® BED EXTENDER 2881547

J. SPORT REAR BUMPER 2881095





# CAB ACCESSORIES





GENERAL". GENERAL"-4

# DOME LIGHT 2879270







# AUDIO

#### MTX° PREMIUM SOUNDBAR

- Fully-sealed, injection-molded enclosure with marine-grade components
- 100 WATT
- 8 Speakers
- 2881115

GENERAL", GENERAL"-4

# WATERPROOF BLUETOOTH® AUDIO

- Internal LiPo rechargeable battery provides 12 hours of music between charges
- IPX4 rated for water and 2880458 GENERAL". GENERAL"-4



stock with a winch for the installation of a MTX<sup>®</sup> Premium ield Wiper Washer Kit and Heater & Defrost Kit.

# ROLL THROUGHT

7000

ing your Polaris GENERAL" with battle tested ing, Engineered for each

# BUMPERS

SPORT LOW PROFILE

2881094 GENERAL", GENERAL"-4

SPORT UPPER FRONT BUMPER SHOWN

2881525 GENERAL', GENERAL'-4 REQUIRES INSTALLATION OF SPORT LOW PROFILE FRONT BUMPER 2881094

SPORT REAR BUMPER SHOWN

# A-ARM GUARDS

FRONT A-ARM GUARDS SHOWN

2880274 General", General"-4

REAR A-ARM GUARDS SHOWN

2880171 GENERAL, GENERAL-4

#### **EXPANSION ANCHOR MOUNTS**

TOUGH EXPANSION ANCHOR MOUNTS DESIGNED FOR POLARIS GENERAL™ ALLOW FOR QUICK INSTALL OF ROCK SLIDERS AND BUMPERS, WITHOUT DAMAGING THE VEHICLE'S FRAME.



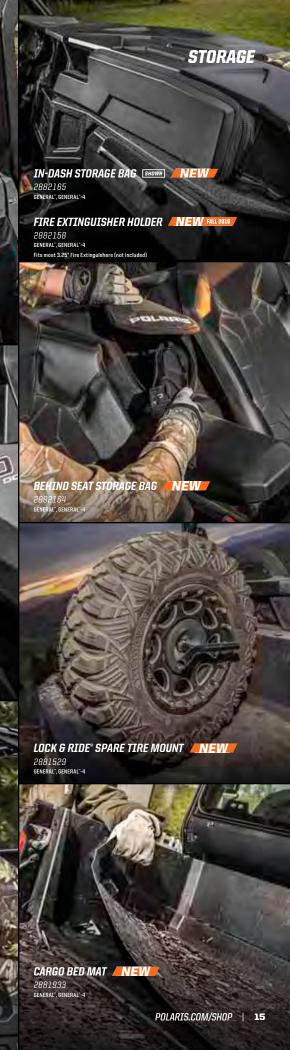
# **ROCK SLIDERS**


EXTREME KICK-OUT STEEL ROCK SLIDERS SHOWN

EXTREME KICK-OUT STEEL CREW ROCK SLIDERS-4 NEW

LOW PROFILE STEEL ROCK SLIDERS









extreme heat to a full-on bear attack. Ice will stay cold for hours on end, and anything inside will stay locked up tight.







\*P&LARIS NORTHSTAR

COOLER

30 QUART



Two Convenient Sizes

30 Quart holds 18 cans 60 Quart holds 36 cans



ComfortCarry Handles

Carry a fully loaded and ease



TravelLock System

Integrated tie-down cleats easily secure to any offroad vehicle, boat or truck



EasyOut Drain System

Large, easy to open plug for rapid



NoSlip Rubber Feet

Firm placement

on any surface



PolarWall Insulation

^000€



IceLock Seal

Airtight gasket along the lid keeps cold air in

**POLARIS NORTHSTAR®** COOLER **ACCESSORIES** 



WIRE BASKET NINE 60 OUART SHOWN

2882184

30 QUART

2882186





SEAT CUSHION / N = // FALL 2016 60 QUART SHOWN 30 QUART

COOLER WHEELS NEW FALL 2016 60 QUART ONLY

2882180





BOTTLE OPENER AND WAR 2882183

**LOCK & RIDE®** QUICKSTRAP NINI

All Coolers, GENERAL™ Cargo Boxes

# ITGHTTHE

Extend your ride time with a complete line of powerful Polaris® and Pro Armor® lights. See what's in front of you, around you and under the body of your ride with our superior lights and lighting systems.

# PRO ARMOR® Pro Armor delivers purpose-built lighting with superior durability and ultimate performance

LIGHTING

WITH CHANNELS AND MOUNTING LOCATIONS DESIGNED INTO THE CAB FRAME, YOUR WIRING STAYS CLEAN, PROTECTED AND MAKES

# REFINED DESIGN

- » Maximum heat sink efficiency for lower profile and narrower design
- » Shatterproof polycarbonate lenses and ultradurable, high-grade 6061 aluminum housing
- » Sealed to be dust- and water-tight; Fully submersible up to 1 meter

18 | 2017 POLARIS GENERAL" ACCESSORIES & GARAGE

# **ADVANCED TECH**

» Made by Vision-X, a leader in premium off-road lighting

POLARIS ENGINEERED™ Designed, built and tested with your Polaris GENERAL\*, Polaris Engineered® lights feature some of the most advanced heat management ontions, and unmatched durability for the off-read

- » Next-generation, premium 5-10 Watt CREE XPG-2 LEDs
- » Up to 90% LED efficiency produces more useable light per watt

# **EXCLUSIVE OPTICS**

- » Holistically designed optics, built from the ground up
- » Precisely-angled reflectors provide the function of two lights in one by flooding light both down and across your range of view

# RUGGED STYLE

- » Big, beefy design
- Aggressive styling that matches the Pro Armor® brand
- » Unique bezel designs for spot or flood applications

# **DURABLE CONSTRUCTION**

- » Oversized, extruded aluminum heat sinks for longer, more extreme usage conditions
- » UV Polyester powder-coating and precision cast end panels

# **POWERFUL LEDS**

- » 3-5 Watt CREE LEDs
- » IP67 Marine-grade rated
- » Isolated PCBs with aluminum substrate
- » Massive and bright, up to 66 LEDs and 11,000 lumens

# 35" LED LIGHT BAR 30" LED LIGHT BAR 13" LED LIGHT BAR 7" LED LIGHT BAR **CANNON LIGHT** • 9504 Lumens value • 7815 Lumens value · 3168 Lumens value • 1584 Lumens value • 1052 Lumens value 2881471 Praesesses established 2" LED LIGHT

- Kit includes 4 LED pods. Single lights require the kit • Durable off-road ready construction that is both dust

COLOR	LIGHTING KIT	SINGLE LIGHT
RED	2880500	2880532
BLUE	2880506	2880533
WHITE	2881119	2881176
GREEN	2882378	2882379

#### REMOTE OPERATED SWIVEL LIGHT

- · Wirelessly remote controlled, 360° rotating high intensity light
- · Weatherproof design
- Projects up to 2933-feet (894-meters)
- Does not require a LED Light Bar Harness



• 5335 Lumens value

2882077

# **WIRING HARNESSES** REOUIRED FOR POLARIS® 8 PRO ARMOR® LIGHT INSTALLATION

- Add a Battery Connection Cable (2879388) for Polaris General™ models that do not come stock with a winch
- For each light with a switch add a LED Light Bar Harness (2879388 - GENERAL™) (2879685 - GENERAL™ - 4)
- 3 To power two LED Light Bars from one switch use (2879860)



• 1606 Lumens value

2882313

SINGLE ROW 11" SPOT

• 1665 Lumens value 2882078

can take

Y

X

# PROARMOR

Conquer any terrain with Pro Armor® tires. Pro Armor® delivers purpose-built tires with superior durability and ultimate performance for the environment you ride. Not only that, but they're developed and tested wth Polaris Engineers-ensuring the perfect fit and optimal performance mile after mile.



14" 14"



# PRO ARMOR® ATTACK

The best all-purpose tire for all season traction in any terrain

Unique full-face tread design Harder durometer lugs promote extended wear,

increasing tire life FRONT REAR

26" x 11" R14 26" x 9" R14 5415613

UTILITY

	TREAD DEPTH	WEIGHT	PLY RATING	SIDEWALL BELTS	LOAD RATING
FRONT	22	28 lbs	×	3	<b>910</b> lbs
REAR	23mm	32 lbs	8		<b>1,320</b> lbs



# PRO ARMOR® CRAWLER XR

Wanna race? This tire grips it all from the trail to the rocks

- · Square block profile for even surface contact · A tougher durometer than the XG to take on the
- toughest the trail has to offer • Fits most stock machines with no adjustments necessary

FRONT/REAR 28" x 10" R14 5415536

1140 lbs

# **BUILT TO PERFORM**

Triple belt sidewalls provide superior durabilty and resistance to sidewall punctures while increasing load ratings - all without adding weight for optimal performance.





**PROARMOR** 

READING TIRES NUMBER BY NUMBER

28" x 9" R14 Tire Height Tire Width Wheel Size



# PRO ARMOR® DUNES

28" floatation across the dunes

FRONT

28" x 9" R14

- · Lightweight 12-paddle rear tires tout a flexible sidewall for flotation and acceleration
- · Three-tiered front tired design delivers hard turning bite and straight-lin tracking

FRONT	12.8 <sub>mm</sub>	2N Ibe		9	<b>635</b> lbs
	TREAD DEPTH	WEIGHT	PLY RATING	SIDEWALL BELTS	LOAD RATING
41000	J				

965 lbs

28" x 11" R14







#### Extra wide tires for floatation in snow

- Tread pattern designed for superior snow traction with limted digging
- · Width to keep your machine on top of the snow

# FRONT/REAR 27" x 14" R14

L6mm	24 lbs	8	2	935 lbs
TREAD	WEIGHT	PLY	SIDEWALL	LOAD
DEPTH		RATING	BELTS	RATING

MUD



# PRO ARMOR® DAGGER

From the trails to the pits, this specialist gets you through it all

FRNNT

27" v Q" D1/I

- · Deep, self-cleaning lug and wide tire design for exceptional mud pit performance
- · Rounded profile and full lug pattern for on-trail comfort

FRONT		32 lbs			<b>1,100</b> lbs	
	TREAD DEPTH	WEIGHT	PLY RATING	SIDEWALL BELTS	LOAD RATING	
5415617		5415618				

RFAR

27" v 11" D1/I

**1,170** lbs

# HARVESTER NI=W All-around work horse with tread life of 5,000 miles

PRO ARMOR®

· Tread pattern designed to withstand anything

from the farm yard, to the pastures to the trail · With 10-Ply it can carry the load day-in and day-out

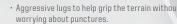
FRONT/REAR FRONT/REAR 26" x 10" R12 27" x 10" R14

TREAD PLY SIDEWALL DEPTH WEIGHT RATING BELTS



# PRO ARMOR® XD-K

Confidence for any challenging terrain - it's Kevlar®



Kevlar® belt wraps from bead to bead for full

FRONT	REAR
26" x 9" R12 5415756	26" x 11" R12 5415757
TREAD	PLY STITEWA

	TREAD DEPTH	WEIGHT	PLY RATING	SIDEWALL BELTS	LOAD RATING
FRONT	01.7	38 lbs	_	3/	<b>935</b> lbs
REAR	31.7 <sub>mm</sub>	40 lbs	lbs 8	1 KEVLAR®	<b>1,330</b> lbs





# WHEELS BEADLOCK RINGS VooDoo Blue 14" 1522244-619 Machined 14" 1522244-266 **White** 14" 1522244-133 **Indy Red** 14" 1522244-293 **Orange Crush** 14" 1522244-589 ONLY USED ON REBLR WHEELS. BEADLOCK WHEELS SOLD INDIVIDUALLY.

# TIRE & WHEEL SETS (4 WHEELS PER SET)

Using your tire and wheel selection, select your set and order by visiting your local Polaris' dealer or learn more at **Polaris.com**.

A. BUCKLE ACCENT Front 14" x 7" | 1522544-266 Rear 14" x 8" | 1522545-266

B. BUCKLE MATTE BLACK Front 14" x 7" | 1522544-458 Rear 14" x 8" | 1522545-458 C. SHACKLE ACCENT Front 14" x 7" | 1522546-266

Rear 14" x 8" | 1522547-266

D. SHACKLE MATTE BLACK

Front 14" x 7" | 1522546-458

Rear 14" x 8<u>"</u> | 1<u>522547-45</u>8

Front 14" x 8" | 1522548-266 Rear 14" x 10" | 1522549-266 F. LYTE MATTE BLACK Front 14" x 8" | 1522548-458 Rear 14" x 10" | 1522549-458

G. SIXR MATTE BLACK

Front 14" x 7" | 1521507-521 Rear 14" x 8" | 1521508-521

Front 14" x 7" | 1521507-410 Rear 14" x 8" | 1521508-410

Front 14" x 7" | 1521507-266

Rear 14" x 8" | 1521508-266

Front 14" x 7" | 1522238-458

Rear 14" x 8" | 1522239-458 K. SPLIT MATTE BLACK

Front 14" x 6" | 1522542-458

Rear 14" x 8" | 1522543-458

Front 14" x 7" | 1522956-266

Rear 14" x 8" | 1522957-266

Front 14" x 7" | 1522956-458

Rear 14" x 8" | 1522957-458

14" x 10" | 1522958

L. AMPLIFY ACCENT NEW

M. AMPLIFY MATTE BLACK

N. WHITEOUT MATTE BLACK NEW

I. SIXR MACHINED

J. REBLR BLACK

H. SIXR LUSTER

E. LYTE ACCENT

# = TOP SELLER

# PRO ARMOR® TIRES

		CRAWLER XR	ATTACK	DUNES	DAGGER	HARVESTER 27R14	WHITEOUT
	AMPLIFY Accent	2882395	2882390	2882401	2882393	2882388	
	AMPLIFY Matte Black	2882394	2882391	2882400	2882392	2882389	
	BUCKLE Accent	2881343	2881335	2881345	2881337	2882383	
	BUCKLE MATTE BLACK	2881344	2881336	2881346	2881338	2882384	
	SHACKLE Accent	2881355	2881347	2881357	2881349	2882385	
	SHACKLE Matte Black	2881356	2881348	2881358	2881350	2882386	
S	SIXR Luster	2881371	2881359	2881374	2881362		
НЕЕ	SIXR Matte Black	2881372	2881360	2881375	2881363	2882387	
R° M	SIXR Machined	2881373	2881361	2881376	2881364		
RMO	THRASHR Luster						
PRO ARMOR® WHEELS	THRASHR Matte Black						
Д	REBLR Matte Black	2881386	2881381	2881387	2881383		
	HEXLR Matte Black						
	LYTE Accent			2881400			
	LYTE Matte Black			2881401			
	WYDE Accent						
	WYDE Matte Black						
	SPLIT Matte Black		2881404	2881407	2881405		
	WHITEOUT Matte Black						2882382



# **LUGS**



#### 12MM X 1.5 SPLINED LUG NUTS

2879332 | 16 splined lug nuts with wrench 2879331 | 4 splined lug nuts without wrench 2204966 | Splined lug wrench ALL POLARIS GENERAL™ MODELS

# REPLACEMENT CAPS





#### **POLARIS® CAPS**

1521509-410 | Luster 1521509-521 | Matte Black AMPLIFY, BUCKLE, LYTE, REBLR, SHACKLE, SIXR, SPLIT, WHITEOUT





# PRO ARMOR® CAPS

5453209-410 | Luster 5453209-458 | Matte Black AMPLIFY, BUCKLE, LYTE, REBLR, SHACKLE, SIXR, SPLIT, WHITEOUT

# **TRACKS**

#### PROSPECTOR PRO® TRACK SYSTEM

- Polaris® exclusive optimized hub geometry that minimizes feedback and eases steering effort
- Flexible lug design for the highest level of deep snow performance by lifting up in deep snow as opposed to digging down
- · Lightweight design with slight weight reduction over Camoplast® kit provides for better flotation, eases steering effort and provides better vehicle control

# PROSPECTOR PRO® TRACK MOUNTS

• Install this track system mounting hardware in place of tires and wheels. Tracks sold separately 2889649

GENERAL", GENERAL"-4

PROSPECTOR PRO® TRACK

GENERAL". GENERAL"-4

2880758

If using Glacier® Pro Plow System with tracks, Track Plow Extension is required (2889267)





PRO HEAVY DUTY SERIES

### **HD FEATURES PLUS:**

#### SYNTHETIC ROPE

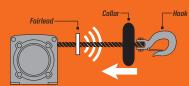
- Superior flexibility, great strength, lightweight
- 50' of 6mm Synthetic Rope

#### ALUMINUM FAIRLEAD

Improves rope life, corrosion resistant

#### AUTO-STOP TECHNOLOGY

- Stops winch at end of pull, prevents driveline stress
- Great for plowing, prevents overlifting Winch stops when collar on rope contacts fairlead



Winch stops when fairlead detects hook colla

## I-II HEAVY DUTY SERIES

- Cut steel gears for improved durability
- Steel spool can handle extreme loads
- 50' of 7/32" high strength steel cable
- 40% quieter near-silent free spooling
- Sealed motor and drivetrain
- Rocker Switch control in cab
- Low-voltage contactor
- Integrated wiring and mount plates ensure perfect fit

# ONLY POLARIS ENGINEERED" WINCHES PROVIDE

#### EXTREME DURABLITY

Featuring cut steel gears and steel spools to withstand higher loads, Polaris" winches easily passed the 1000-cycle load test.

#### FULLY SEALED

Winches and contactors are built for use in the harshest conditions. IP67-rated to be dustproof and waterproof

## **BUILT FOR YOUR MACHINE**

With components designed and manufactured specifically for your vehicle, installation is simple and

### **AUTO-STOP TECHNOLOGY**

Featured on Polaris® Pro HD winches, Auto-stop technology increases the life of your winch and makes plowing a breeze by stopping the winch when the hook is fully retracted.

## 1 YEAR WARRANTY

Fully backed by Polaris® with a 1 year warranty.



POLARIS° PRO HD 4500 LB. WINCH

2881255



POLARIS® HD 4500 LB. WINCH

2881099 GENERAL", GENERAL"-4



POLARIS® HD 3500 LB. WINCH

# **UPGRADE YOUR WINCH WITH THESE ACCESSORIES**

**POLARIS® AUTO-STOP** WINCH UPGRADE KIT

2881289 | 3500 lh FTTS-2881 2881288 | 4500 lb.



**WINCH ROPE** 2879187 ALL WINCHES



# **POLARIS® WIRELESS** WINCH REMOTE

2881287 ALL WINCHES



ction Cable (2879388 - GENERAL™) (2879685 - GENERAL™ - 4) is required for Polaris General™ models that do not come stock with a winch for



# PUSH **FOR MORE**

With Lock & Ride® Glacier® Pro plow systems, you can attach blades easily and quickly, so you can clear the driveway and get back to what you were doing.

# **GLACIER® PRO PLOW SYSTEM**

#### FOR HEAVY-DUTY SNOW REMOVAL

- Heavy-duty cast steel frame for maximum durability · Lock & Ride": Install or remove the plow blade quickly and easily
- Manual angle with shear pin design protects plow in high-impact contact
- Manual angle adjustment is easily accessible, prevents digging into snow to change angle
- · Auto-retracting kickstand folds in as you drive away

#### **CREATE YOUR** GLACIER° PRO **PLOW SYSTEM**

To complete your Polaris® plow system, you will need four components: a mount, a push frame, a lift method and a hlade

# STEP 1

# SELECT A MOUNT

**GLACIER® PRO PLOW MOUNT** 

GENERAL", GENERAL"-4

# SELECT PUSH FRAME

**GLACIER® PRO PLOW FRAME** 

2880260 GENERAL\*, GENERAL\*-4

### **PLOWING WITH TRACKS?** GLACIER° PRO

PLOW EXTENSION

2880267 REQUIRED TO USE GLACIER® PRO PLOW SYSTEM WITH TRACKS

# SELECT A LIFT METHOD

POLARIS® PRO HD 4500 LB. WINCH

POLARIS® HD 4500 LB. WINCH

POLARIS® HD 3500 LB. WINCH

#### STEP 4 SELECT A BLADE

**GLACIER® PRO PLOW 66"** STEEL BLADE

2880268

**GLACIER® PRO PLOW 66" POLY BLADE** 

# **GLACIER®** II **PLOW SYSTEM**

# TACKLE A VARIETY OF JOBS WITH EASE

- · Lock & Ride": Install or remove the plow blade quickly and easily
- · Reinforced plow frame and pivot box for 40% increased strength
- · A versatile plow system with outstanding range of motion
- · Mounting plate is engineered specifically for Polaris GENERAL™
- Choose the blade to meet your needs for snow plowing or versatile snow/dirt capabilities







ADDITIONAL PLOWING ACCESSORIES AT POLARIS.COM/SHOP

#### **CREATE YOUR** GLACIER® II **PLOW SYSTEM**

To complete your Polaris® plow system, you will need four components: a mount, a push frame, a lift method and a blade.

# STEP 1 SELECT A MOUNT **GLACIER® II PLOW MOUNT**

2881762 GENERAL", GENERAL"-4

# SELECT PUSH FRAME

**GLACIER® II PLOW FRAME** 

2878822 GENERAL\*. GENERAL\*-4

# SELECT A LIFT METHOD

# POLARIS® PRO HD 4500 LB. WINCH

POLARIS® HD 4500 LB. WINCH

POLARIS® HD 3500 LB. WINCH

#### STEP 4 SELECT A BLADE

# **GLACIER® II PLOW**

**60"STEEL RAZOR BLADE** 2875370

**GLACIER® II PLOW** 60" STEEL BLADE 2876626





GENERAL", GENERAL"-4

PS-4 EXTREME DUTY FULL SYNTHETIC - GALLON GENERAL", GENERAL"-4







POLARIS GENERAL™ TRAILERING COVER SHOWN NEW

POLARIS GENERAL" - 4 TRAILERING COVER NEW

# KEEP YOUR POLARIS GENERAL™ PERFORMING AT ITS BEST WITH POLARIS ENGINEERED PARTS



BATTERY







GENERAL™, GENERAL™-4 GENERAL". GENERAL"-4



AIR FILTER 7082115 GENERAL", GENERAL"-4

# **TOP 3 MAINTENANCE TIPS**

1. CHANGE ENGINE OIL EVERY 100 HOURS OR 6 MONTHS WITH PS-4 OR PS-4 EXTREME DUTY

\*\*\*PERFORM BREAK-IN OIL CHANGE AT 25 HOURS

2. CHANGE DRIVE TRAIN FLUID EVERY 100 HOURS OR 12 MONTHS WITH THE ORV MAINTENANCE KIT, PER

3. USE POLARIS ENGINEERED™ FUEL TREATMENTS REGULARLY

FOR MORE INFORMATION VISIT: POLARISLUBRICANTS.COM

# **GENERATORS**

# P#LARIS POWER

Powerful, portable, durable. These digital inverter generators are built to match your outdoor lifestyle, and are tested to the same rigorous standards as every Polaris® product.

#### **POLARIS POWER® INVERTER GENERATORS**

1000 Watt - P13GDGANA 2000 Watt - P13GDGBNA 3000 Watt - P13GDGCNA GENERAL". GENERAL"-4

For more information visit PolarisPower.com



