





can quickly change from a utility

work horse to your companion

on the hunt or trail.

that puts us ahead of the rest.

capability. Add to that great

done off-road.

ground clearance and legendary

ride and handling you have the confidence you need to get more

ranch, hunt or on the trail we

have a RANGER® to suit your use and

lifestyle. Whether you need seating

just for you, or your whole crew,

RANGER® has seating options for

two to six people with no

compromises in bed capacity or payload.

FIND YOUR MODEL













FULL-SIZE



RANGER XP" 1000 EPS

RANGER CREW' 570-6

RANGER XP" 1000 EPS

RANGER CREW

XP 900 EPS





RANGER XP° 1000 EPS HIGH LIFTER EDITION

RANGER CREW

XP 1000 EPS

RANGER XP" 1000 EPS NORTHSTAR HVAC EDITION

RANGER" DIESEL CREW

22 DOORS 24 CAB COMFORT



32 FARM & RANCH

14 CAB SYSTEMS

18 WINDSHIELDS 20 REAR PANELS

16 ROOFS

34 BUMPERS & GUARDS

36 RANGER 570 FULL-SIZE ACCESSORIES

42 LOCK & RIDE" Pro Fit CAB SYSTEM

26 CARGO / BED STORAGE / COOLERS

12 LOCK & RIDE" Pro Fit CAB SYSTEM

MID-SIZE





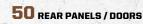
RANGER" EV LI-ION



RANGER CREW







52 CAB COMFORT

44 CAR SYSTEMS

54 CARGO BED / STORAGE

56 HUNTING

58 BUMPERS / GUARDS / COOLERS

COMMON ACCESSORIES





PRO ARMOR HARVESTER"





72 AUDIO / TECH & ELECTRONICS

74 OIL/LUBRICANTS/GARAGE

78 GARAGE

POLARIS" PRO HD 6000 LB. WINCH





PRO ARMOR" DUAL ROW 10" FLOOD

60 WINCHES

64 PLOWS - GLACIER II

66 TIRES

62 PLOWS - PRO

68 WHEELS / TRACKS

76 VEHICLE CARE / TRAILERS

80 APPAREL

P**#**LARIS

ENGINEERED PARTS ACCESSORIES & APPAREL

ENGINEERED TO PERFORM

Polaris Engineered Accessories* are designed with industry-exclusive technologies right alongside the Polaris RANGER*, guaranteeing quick, seamless installation and a perfect fit every time.





LOCK & RIDE® Pro Fit

Dedicated mounting points are engineered into the vehicle, giving you a perfect fit, seal, with easy installation & removal.



EASY INTEGRATION

Every Lock & Ride® accessory is specifically designed to install quickly, without tools and without hassle.

GET EVEN MORE DONE:

WITH THESE **NEW** PRODUCTS FOR 2017

Innovation never rests and neither does our drive to help you get the most out of your Polaris RANGER®.



Look for the new and top
seller icons throughout the
book for the latest and greatest
Polaris Engineered Accessories









GET THE ESSENTIALS FOR YOUR RANGER®

CAB COMPONENTSFULL-SIZE **14-25** MID-SIZE **44-53**

WINCHES
PAGE 60

PLOWS PAGE 62

TIRES & WHEELS
PAGE 66

SEE POLARIS ENGINEERED VIDEOS AT POLARIS.COM/RANGER









GET MORE DONE

Stay one step ahead of changing seasons for years to come. Only Polaris Engineered Accessories™ have the power, comfort, and legendary RANGER® versatility to haul more, tow more and do more for your property.







H. PRO ARMOR" WHEEL & TIRE SET: SHACKLE-ACCENT & HARVESTER 27R14 2882385 NEW

I. HEATER/DEFROST KIT 2880023 TOP SELLER



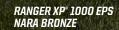
POLARIS.COM/SHOP 7

Keep going from dawn 'til done with Polaris Engineered Accessories'. Outfit your machine with the tools to take command of your work-from Lock & Ride' Pro Fit ClearView Doors to brushguards and sprayers, only Polaris Engineered Accessories' will help you tackle any task.









- A. LOCK & RIDE" Pro Fit HARD COAT POLY

 FLIP DOWN WINDSHIELD 2881919 NEW TOPSELLER
- B. STANDARD BRUSHGUARD FRONT 2878839 TOP SELLER
- C. RANGER FULL-SIZE SEATSAVERS BY CARHARTT ANEW CARHARTT BROWN 2882352-218
- D. REVERSE VIEW CAMERA MIRROR 2881483
- E. LOCK & RIDE" Pro Fit CLEARVIEW DOORS 2882188
- F. LOCK & RIDE Pro Fit STEEL ROOF 2879881
- G. LOCK & RIDE" TIP-DOWN HEADACHE RACK 2881531
- H. LOCK & RIDE® BOOMLESS SPRAYER 60 GALLON 2879799
- I. STANDARD BRUSHGUARD REAR 2878840

2017 POLARIS RANGER ACCESSORIES & GARAGE



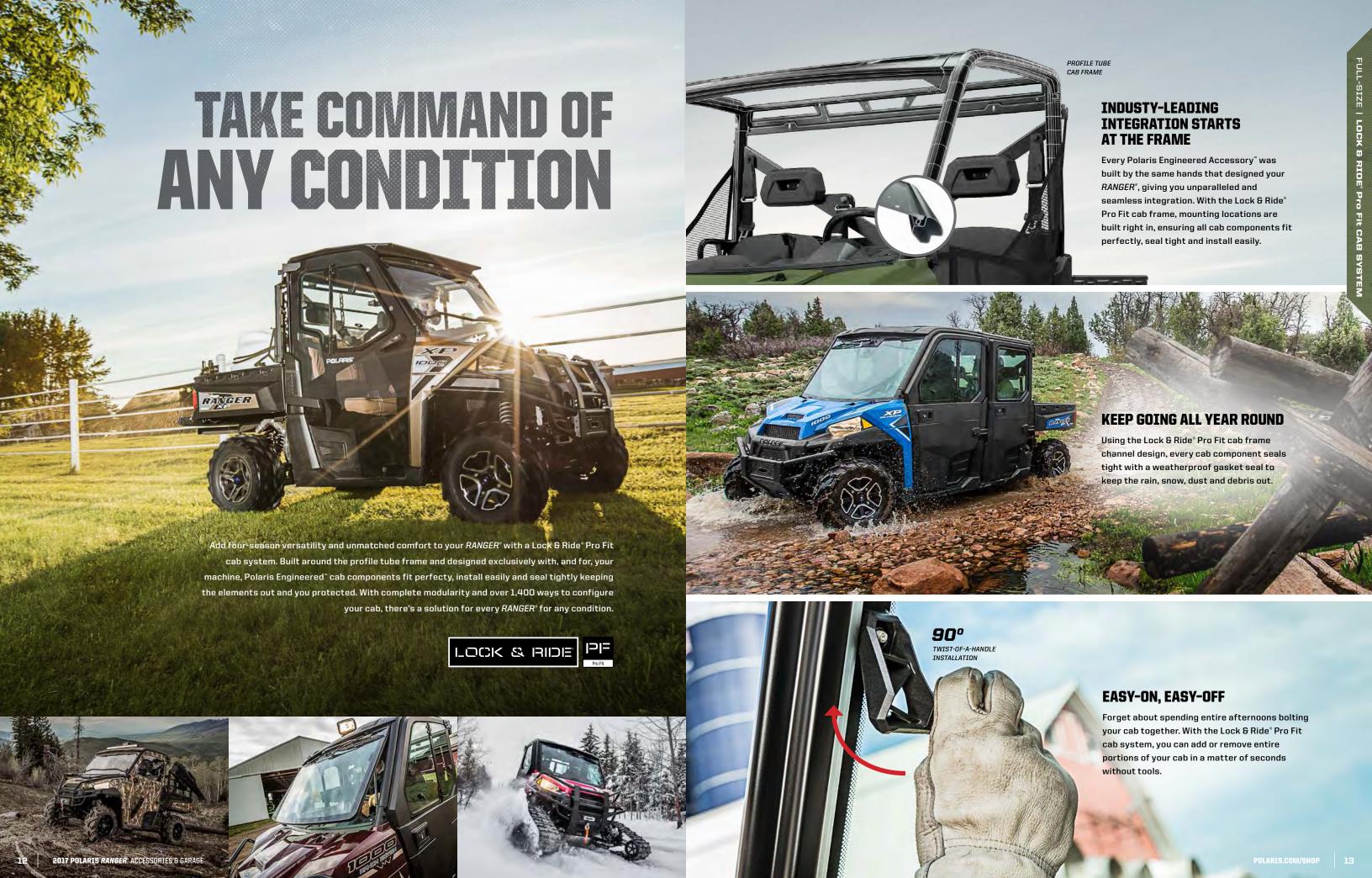














LX CAB SYSTEM

THE BEST VENTILATION FROM



LOCK & RIDE" Pro Fit PREMIUM ROOF | 2878851 TIP-DIT GLASS WINDSHIFLD | 2879966 TOPSELLER LOCK & RIDE" Pro Fit SLIDING WINDOW REAR PANEL | 2879015 LOCK & RIDE" Pro Fit POWER WINDOW DOORS | 2880503

XP 1000 & 900 MY 13-17, XP 570 MY 16, DIESEL MY 14-17, 570 **FULL-SIZE MY 15**

SX CAB SYSTEM

THE PERFECT BALANCE OF PROTECTION,



LOCK & RIDE* Pro Fit PREMIUM ROOF | 2878851 LOCK & RIDE* Pro Fit FIXED GLASS WINDSHIFLD | 2879269 TOPSELLER LOCK & RIDE" Pro Fit GLASS REAR PANEL | 2879013 TOPSELLER LOCK & RIDE* Pro Fit HINGED WINDOW DOORS | 2881253

XP 1000 & 900 MY 13-17, XP 570 MY 16, DIESEL MY 14-17, 570 FULL-SIZE MY 15

X CAB SYSTEM

THE COLD WEATHER PROTECTION ESSENTIALS



LOCK & RIDE" Pro Fit SPORT ROOF | 2882285 / TOP SELLER LOCK & RIDE" Pro Fit GLASS WINDSHIELD | 2878854 TOP SELLER LOCK & RIDE" Pro Fit POLY REAR PANEL | 2879134 TOP SELLER LOCK & RIDE" Pro Fit FIXED WINDOW DOORS | 2879247

 $\rm XP\,1000\,6\,900\,MY\,13\text{-}17, XP\,570\,MY\,16, DIESEL\,MY\,14\text{-}17, 570\,FULL\text{-}SIZE\,MY\,15$

S CAB SYSTEM

THE BEST LIGHTWEIGHT PROTECTION PACKAGE



LOCK & RIDE" Pro Fit CANVAS ROOF | 2879039 LOCK & RIDE* Pro Fit POLY WINDSHIFLD | 2879126 TOPSELLER LOCK & RIDE" Pro Fit CANVAS REAR PANEL | 2879040 LOCK & RIDE Pro Fit CANVAS DOORS | 2878853

» 2851126

XP 1000 & 900 MY 13-17, XP 570 MY 16, DIESEL MY 14-17, 570 FULL-SIZE MY 15

LX CREW CAB SYSTEM

THE ULTIMATE COMEORT AND PROTECTION FOR EVERYONE



LOCK & RIDE" Pro Fit CREW SPORT ROOF | 2882286 TOPSELLER FIXED GLASS WINDSHIFLD | 2879269 TOPSELER LOCK & RIDE" Pro Fit GLASS REAR PANEL | 2879013 TOPSELLER LOCK & RIDE® Pro Fit HINGED WINDOW DOORS | 2881253 TOPSELLER LOCK & RIDE" Pro Fit CREW POLY REAR DOORS | 2879641

» 2851130

CREW XP 1000 6 900 MY 13-17, CREW XP 570 MY 16, CREW DIESEL MY 14-17, CREW 570 FULL-SIZE MY 15

X CREW CAB SYSTEM

THE BEST LIGHTWEIGHT PROTECTION PACKAGE FOR THE CREW



LOCK & RIDE" Pro Fit CREW SPORT ROOF | 2882286 TOPSELLER LOCK & RIDE* Pro Fit POLY WINDSHIFLD | 2879126 TOPSELLER LOCK & RIDE" Pro Fit POLY REAR PANEL | 2879134 TOPSELLER LOCK & RIDE* Pro Fit CANVAS DOORS | 2878853 TOPSELLER LOCK & RIDE" CREW CANVAS REAR DOORS | 2879899

CREW XP 1000 & 900 MY 13-17, CREW XP 570 MY 16, CREW DIESEL MY 14-17, CREW 570 FULL-SIZE MY 15

MEETS PROTECTION



LOCK & RIDE® Pro Fit ROOF ADVANTAGES



SEALED COVERAGE

Just as roof shingles overlap for seamless coverage, these easyto-install roofs extend over the tops of all other cab components to create a sealed enclosure.



QUIETER RIDE

Roofs with sound-absorbing liners help cut in-cab noise by 60% at idle and by 40% at 20 mph.



KEEP MOISTURE MOVING

Keep precipitation moving with integrated roof water channels.



REVOLUTIONARY INSTALLATION

Lock & Ride® Pro Fit roofs install directly into mounting points in the cab frame, providing the easiest installation and a sealed fit.

POLARIS.COM/SHOP

2017 POLARIS RANGER® ACCESSORIES & GARAGE

WIPER READY

BRAVETE



POLY TIP OUT WINDSHIELD

· 3-position adjustability to contr

» 2880091

LOCK & RIDE

 $\rm XP\,1000\,6\,900\,MY\,13-17, XP\,570\,MY\,16, DIESEL\,MY\,14-17, 570\,FULL-SIZE\,MY\,15, CREW\,XP\,1000\,6\,900\,MY\,13-17, CREW\,XP\,570\,MY\,16, CREW\,DIESEL\,MY\,14-17, CREW\,570\,FULL-SIZE\,MY\,15$

TIP-OUT GLASS WINDSHIELD TOP SELLER

- Tip-out design allows for open-air freedom or a tight seal
- » 2879966

XP 1000 8 900 MY 13-17, XP 570 MY 16, DIESEL MY 14-17, 570 FULL-SIZE MY 15, CREW XP 1000 8 900 MY 13-17, CREW XP 570 MY 16, CREW DIESEL MY 14-17, CREW 570 FULL-SIZE MY 15

LOCK & RIDE



LOCK & RIDE Pro Fit

FIXED GLASS WINDSHIELD TOP SELLER · Protective, laminate safety glass

» 2879269

XP 1000 6 900 MY 13-17, XP 570 MY 16, DIESEL MY 14-17, 570 FULL-SIZE MY 15, CREW XP 1000 6 900 MY 13-17, CREW XP 570 MY 16, CREW DIESEL MY 14-17, CREW 570 FULL-SIZE MY 15

LOCK & RIDE



LOCK & RIDE® Pro Fit GLASS WINDSHIELD TOP SELLER

• Provides the highest level of scratch resistance

» 2878854

XP 1000 & 900 MY 13-17, XP 570 MY 16, DIESEL MY 14-17, 570 FULL-SIZE MY 15, CREW XP 1000 & 900 MY 13-17, CREW XP 570 MY 16, CREW DIESEL MY 14-17, CREW 570 FULL-SIZE MY 15

GLASS

Superior OPTICAL CLARITY for a clear view

Laminate safety glass material **PROTECTS FROM SCRATCHES and** provides automotive-level visibility

CURVED GLASS

Automotive-style curved glass provides the best fit and finish, improved interior sound dampening and optimized visibility.



ndshields are curved to fit the Lock & Ride* Pro Fit cab frame for a perfect



WINDSHIELD WIPER KITS - PAGE 25 CAN ONLY BE INSTALLED WITH GLASS WINDSHIELDS.

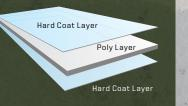
POLY

Lightweight and flexible material is **IMPACT RESISTANT**, providing long term value and protection

> **Guarantees a TIGHT SEAL to** keep out rain and dust

HARD COAT

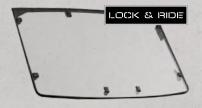
Give your poly windshield an extra defense boost. By selecting a scratch-resistant hard coat poly windshield, hard coat is **30X MORE SCRATCH RESISTANT** than regular poly, you'll be able to handle whatever your ride can throw at you.



LOCK & RIDE® FLIP DOWN HARD COAT POLY WINDSHIELD NEW TOP SELLER

2 venting options: fully sealed, flip-down or remove upper half for some protection with maximum ventilation

XP 1000 6 900 MY 13-17, XP 570 MY 16, DIESEL MY 14-17, 570 FULL-SIZE MY 15, CREW XP 1000 6 900 MY 13-17, CREW XP 570 MY 16, CREW DIESEL MY 14-17, CREW 570 FULL-SIZE MY 15



LOCK & RIDE® POLY WINDSHIELD TOP SELLER

» 2879127 | HARD COAT » 2879126 | GENERAL PURPOSE

XP1000 6 900 MY 13-17, XP 570 MY 16, DIESEL MY 14-17, 570 FULL-SIZE MY 15, CREW XP 1000 6 900 MY 13-17, CREW XP 570 MY 16, CREW DIESEL MY 14-17, CREW 570 FULL-SIZE MY 15



LOCK & RIDE® Pro Fit HALF WINDSHIELD

Deflects air flow from straight on, but still provides air flow in the cab

» 2879135

XP 1000 & 900 MY 13-17, XP 570 MY 16, DIESEL MY 14-17, 570 FULL-SIZE MY 15, CREW XP 1000 & 900 MY 13-17, CREW XP 570 MY 16, CREW DIESEL MY 14-17, CREW 570 FULL-SIZE MY 15


LOCK & RIDE® Pro Fit WINDSHIELD ADVANTAGES



LOCK & RIDE

REVOLUTIONARY INSTALLATION

Windshields install easily and lock securely in place using Lock & Ride® technology.



LAMINATE GLASS

Every Polaris glass windshield is made from durable laminate safety glass, meaning no shatter during impact and superior scratchresistance over poly windshields.



IMPROVED VISIBILITY

There's low profile exterior framework on the windshields, so riders enjoy a full, unobstructed field of vision..



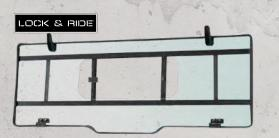
AIRTIGHT GASKET SEAL

Our windshields feature 360° airtight gasket seals to keep drafts and moisture out of vour cah

Gasket runs the perimeter of windshield for a solid 360° seal

POLARIS.COM/SHOP

Take your cab system one step further by adding an essential rear panel to the mix. Guaranteed to provide a tight seal, rear panels help protect you from the elements and reduce dust swirl effect brought on by only having a windshield.



LOCK & RIDE® Pro Fit SLIDING WINDOW REAR PANEL

- Sliding window provides ventilation, cab comfort and access to cargo in rear box
- » 2879015
- XP 1000 & 900 MY 13-17, XP 570 MY 16, DIESEL MY 14-17, 570 FULL-SIZE MY $15, {\rm CREW}\,{\rm XP}\,1000\,6\,900\,{\rm MY}\,13\text{-}17, {\rm CREW}\,{\rm XP}\,570\,{\rm MY}\,16, {\rm CREW}\,{\rm DIESEL}\,{\rm MY}\,14\text{-}17, {\rm CREW}\,570\,{\rm FULL-SIZE}\,{\rm MY}\,15$



» 2879013

GLASS

Superior OPTICAL CLARITY for a clear view

PROTECTION from dust swirls and moisture.

Adjustable and durable, laminate safety glass **PROTECTS FROM SCRATCHES** and provides automotivelevel visibility.

KEEP IT CLEAN

SEE VEHICLE CARE FOR GLASS CLEANER



POLY

Lightweight and flexible material is IMPACT RESISTANT, providing long term value and protection

> **Guarantees a TIGHT SEAL** to prevent dust swirls and moisture from getting in.

ADD A HEADACHE RACK

FOR ADDITIONAL REAR PANEL PROTECTION

LOCK & RIDE® Pro Fit POLY REAR PANEL TOP SELLER

- · Installs in contours of cab frame with 360° gasketing for outstanding protection, comfort, fit and finish

» 2879134

<code>XP1000 6 900 MY 13-17, XP570 MY 16, DIESEL MY 14-17, 570 FULL-SIZE MY 15, CREW XP 1000 6 900 MY 13-17, CREW XP 570 MY 16, CREW DIESEL MY 14-17, CREW 570 FULL-SIZE MY 15</code>

LOCK & RIDE

LOCK & RIDE



LOCK & RIDE® Pro Fit CANVAS REAR PANEL

- · Heavy-duty cinch-tight buckles for a snug, secure fit • Panel installs easily into integrated mounting locations

XP1000 S 900 MY13-17, XP 570 MY16, DIESEL MY14-17, 570 FULL-SIZE MY15, CREW XP 1000 S 900 MY13-17, CREW XP 570 MY16, CREW DIESEL MY14-17, CREW 570 FULL-SIZE MY15

LOCK & RIDE® Pro Fit GLASS REAR PANEL TOP SELLER <code>XP1000 6 900 MY13-17, XP 570 MY16, DIESEL MY 14-17, 570 FULL-SIZE MY 15, CREW XP1000 6 900 MY13-17, CREW XP 570 MY 16, CREW DIESEL MY 14-17, CREW 570 FULL-SIZE MY 15</code>


LOCK & RIDE® Pro Fit REAR PANEL ADVANTAGES



LOCK & RIDE (9)

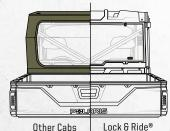


Rear panels install easily in designated attachment locations and lock securely in place using Lock & Ride® technology.



LAMINATE GLASS

Every Polaris® glass panel is made from durable laminate safety glass, meaning no shatter during impact and superior scratch resistance over poly panels.



Pro-Fit

IMPROVED VISIBILITY

In-frame installation eliminates the need for exterior framework, so riders enjoy full, uncompromised rearward visibility.



Gasket runs the perimeter of panel for a solid 360° seal

AIRTIGHT GASKET SEAL

Our windshields feature 360° airtight gasket seals to keep drafts and moisture out of your

POLARIS.COM/SHOP

2017 POLARIS RANGER® ACCESSORIES & GARAGE

COMPLETE YOUR CAB SYSTEM

Heavy-duty tube frames with hard molded shells and cab seal kits for the best all-weather protection













LOCK & RIDE® Pro Fit HINGED WINDOW DOORS

- · Adjustable pivoting windows provide six ventilation options
- · Sound-dampening, washable premium liner
- · Comes with a cab seal kit
- » BLACK | 2881253

» POLARIS PURSUIT® CAMO | 2881460

XP 1000 & 900 MY 13-17. XP 570 MY 16. DIESEL MY 14-17. 570 FULL-SIZE MY 15. CREW XP 1000 & 900 MY 13-17. CREW XP 570 MY 16. CREW DIESEI XP 1000 8 900 MY 13-17. XP 570 MY 16. DIESEL MY 14-17. 570 FULL-SIZE MY 15, CREW XP 1000 6 900 MY 13-17, CREW XP 570 MY 16, CREW DIESEL MY 14-17, CREW 570 FULL-SIZE MY 15



LOCK & RIDE® Pro Fit CLEARVIEW DOORS · Made of a clear poly for maximum visibility

Adjustable pivoting windows provide six ventilation options

LOCK & RIDE® Pro Fit POWER WINDOW DOORS

Power windows for maximum ventilation

· Premium interior door liner

· Comes with a cab seal kit

» BLACK | 2880503

- · Comes with a cab seal kit
- » CLEAR/BLACK | 2882188
- XP 1000 \pm 900 MY 13-17, XP 570 MY 16, DIESEL MY 14-17, 570 FULL-SIZE MY 15, CREW XP 1000 \pm 900 MY 13-17, CREW XP 570 MY 16, CREW DIESEL MY 14-17, CREW 570 FULL-SIZE MY 15

LOCK & RIDE® Pro Fit FIXED WINDOW DOORS

- Tempered, fixed-position glass window
- · Comes with a cab seal kit
- » BLACK | 2879247

<code>XP1000 6 900 MY 13-17, XP 570 MY 16, DIESEL MY 14-17, 570 FULL-SIZE MY 15, CREW XP 1000 6 900 MY 13-17, CREW XP 570 MY 16, CREW DIESEL MY 14-17, CREW 570 FULL-SIZE MY 15</code>



LOCK & RIDE® Pro Fit CREW POLY REAR DOORS

- » BLACK | 2879641
- » POLARIS PURSUIT® CAMO | 2880641

CREW XP $1000\,6\,900\,$ MY 13-17, CREW XP $570\,$ MY 16, CREW DIESEL MY 14-17, CREW $570\,$ FULL-SIZE MY $15\,$ Liner purchased separately

LOCK & RIDE® Pro Fit POLY REAR DOORS - CREW - PREMIUM LINER (NOT SHOWN)

- · Quickly and easily add comfort, class, and noise reduction to Crew rear poly doors
- · Features a soft-touch liner and contour to match our factory front door liners

CREW XP 1000 & 900 MY 13-17, CREW XP 570 MY 16, CREW DIESEL

LOCK & RIDE® Pro Fit CAB SEAL KIT (NOT SHOWN)

XP 1000 & 900 MY 13-17, XP 570 MY 16, DIESEL MY 14-17, 570 FULL-SIZE MY 15

Cab Seal Kits are included in all Poly Door door sets

Lock & Ride Pro Fit







LOCK & RIDE® Pro Fit CANVAS DOORS

- Durable UV protected vinyl material features see-through bottom panel and adjustable zippered ventilation
- » BLACK | 2878853
- » POLARIS PURSUIT® CAMO | 2882195

XP 1000 & 900 MY 13-17, XP 570 MY 16, DIESEL MY 14-17, 570 FULL-SIZE MY 15, CREW XP 1000 & 900 MY 13-17, CREW XP 570 MY 16, CREW DIESEL MY 14-17, CREW 570 FULL-SIZE MY 15



LOCK & RIDE® Pro Fit CREW CANVAS REAR DOORS

- · Durable UV protected vinyl material features Polaris Pursuit™ Camo pattern
- » BLACK | 2879899
- » POLARIS PURSUIT® CAMO | 2882196

CREW XP 1000 6 900 MY 13-17, CREW XP 570 MY 16, CREW DIESEL MY 14-17, CREW 570 FULL-SIZE MY 15

Keeps debris out of cab while maintaining

LOCK & RIDE® Pro Fit **ALUMINIUM HALF DOORS**

- · Keep the trail debris out while maintain great airflow into the cab
- · Heavy-duty steel frame with slam latch fit perfectly to the chassis

» BLACK | 2879797 XP 1000 & 900 MY 13-17, XP 570 MY 16, DIESEL MY 14-17, 570 FULL-SIZE MY 15





LOCK & RIDE® Pro Fit ADVANTAGES



Lock & Ride® Pro Fit Power Window Doors

UNPRECEDENTED **VENTILATION OPTIONS**

Polaris® offers the industry's most complete selection of doors for every condition and every environment. Choose from multiple window options -including power, hinged and fixed windows to find the perfect amount of ventilation.

SOUND DAMPENING DOOR LINERS

Our Poly Door lineup comes standard with sound-absorbing liners that reduce in-cab noise by 60% that idle and by 40% at 20 mph.











REVOLUTIONARY INSTALLATION

Using Lock & Ride® Pro Fit technology, adding or removing your doors is as simple as dropping them in and pulling them off. Easy, convenient, and takes only seconds.

POLARIS.COM/SHOP



RIDE IN COMFORT

Add greater all-weather functionality and comfort into your RANGER® with premium cab accessories. Keep warm on the coldest of days with a heater kit or heated steering wheel and improve visibility with a windshield wiper kit or Reverse View Camera Mirror.

A Battery Connection Cable is required for Polaris RANGER® models that do not come stock with a winch for the installation of a Windshield Wiper Washer Kit, Heater & Defrost Kit and more. (Full-Size, 2879388 or Full-Size Crew, 2879685)

NOISE REDUCTION KIT

- Reduces unwanted cab noise for a more comfortable ride.
- XP 1000 & 900 MY 13-17, XP 570 MY 16, DIESEL MY 14-17, 570 FULL-SIZE MY 15, CREW XP 1000 & 900 MY 13-17, CREW XP 570 MY 16, CREW DIESEL MY 14-17, CREW 570 FULL-SIZE MY 15

HEATED SEAT KIT

- Enjoy heated seats for extra cold-weather comfort
- XP 1000 6 900 MY 13-17, XP 570 MY 16, DIESEL MY 14-17, 570 FULL-SIZE MY 15, CREW XP 1000 6 900 MY 13-17, CREW XP 570 MY 16, CREW DIESEL MY 14-17, CREW 570 FULL-SIZE MY 15
- ⚠ Requires Battery Connection Cable for Installation. See page 24

HORN KIT

- Add a warning horn to the console area of the RANGER* vehicle
- » 2879273
- XP 1000 6 900 MY 13-17, XP 570 MY 16, DIESEL MY 14-17, 570 FULL-SIZE MY 15, CREW XP 1000 6 900 MY 13-17, CREW XP 570 MY 16, CREW DIESEL MY 14-17, CREW 570 FULL-SIZE MY 15

EPS KIT (ELECTRIC POWER STEERING)

- · Enjoy smooth, easy, precise responsive automotive quality power steering
- EPS provides a light steering feel in all situations, including low-speed maneuvering through challenging terrain
- XP 1000 6 900 MY 13-17, XP 570 MY 16, DIESEL MY 14-17, 570 FULL-SIZE MY 15, CREW XP 1000 6 900 MY 13-17, CREW XP 570 MY 16, CREW DIESEL MY 14-17, CREW 570 FULL-SIZE MY 15

GATED SHIFTER

- · Creates positive shift points between forward and reverse gears · Eliminates accidental shifts to park or high-range
- Reduces stress on shift linkage
- and driveline components

» 2880834

XP 1000 6 900 MY 13-17, XP 570 MY 16, DIESEL MY 14-17, 570 FULL-SIZE MY 15, CREW XP 1000 6 900 MY 13-17, CREW XP 570 MY 16, CREW DIESEL MY 14-17, CREW 570 FULL-SIZE MY 15

LOCK & RIDE® PRO FIT CAB SEAL KIT (NOT SHOWN)

- » 2880508 | ²/₃ Seat
- » 2880883 | Crew

SEE AUDIO ACCESSORIES - PAGE 72

POLARIS RANGER XP° FULL-SIZE SEATSAVER SPLIT BENCH SEAT NEW

- » RealTree Xtra® Camo | 2882352-587
- » CARHARTT BROWN | 2882352-218 » CARHARTT GRAVEL | 2882352-458

Fits the adjustable driver seat

POLARIS RANGER XP® FULL-SIZE SEATSAVER®

- FULL BENCH SEAT NEW
- » RealTree Xtra® Camo | 2882351-587
- » CARHARTT BROWN | 2882351-218 » CARHARTT GRAVEL | 2882351-458 Fits the full bench Ranger seat

XP 1000 & 900 MY 13-17, XP 570 MY 16, DIESEL MY 14-17, 570 FULL-SIZE MY 15, CREW XP 1000 & 900 MY 13-17, CREW XP 570 MY 16, CREW DIESEL MY 14-17, CREW 570 FULL-SIZE MY 15

POLARIS® REMOTE GARAGE DOOR OPENER BY HOMELINK® / NEW

- HomeLink® technology allows you to control up to two garage doors
- » 5885085
- 570 FULL-SIZE MY 15-17, CREW 570 FULL SIZE MY 17, CREW XP 1000 6 900 MY17, CREW XP 1000 HIGH LIFER MY17, CREW XP 570 MY14, LI-JON EV 8 MY15-16, XP 1000 6 900 HIGH LIFTER MY16-17,



XP.1000 6 900 MY 13-17. XP 570 MY 15-16, DIESEL MY 14-17, 570 FULL-SIZE MY 15, CREW XP 1000 6 900 MY 13-17, CREW XP 570 MY 15-16, CREW DIESEL MY 14-17, CREW 570 FULL-SIZE MY 15 🛕 Requires Battery Connection Cable for Installation. See page 24

HEATER & DEFROST KIT TOP SELL

X DOUGLES WY 13-17, XP 570 MY 16, DIESEL MY 14-17, 570 FULL-SIZE MY 15-17, CREW XP 1000 6 900 MY 13-17, CREW XP 570 MY 16, CREW DIESEL MY 14-17, CREW 570 FULL-SIZE MY 15-17 DOES NOT FIT HIGH LIFTER EDITIONS. DIESEL 6 DIESEL CREW MY 15-16 (KOHLER ENGINE MODELS ONLY) REQUIRE MARATING 380 3273

A Requires Battery Connection Cable for installation. See page 24



VIDE ANGLE REAR VIEW MIRROR

- Large 2.5" x 14" adjustable convex mirrored surface gives
- » 2881439
- XP 1000 6 900 MY 13-17, XP 570 MY 15-16, DIESEL MY 14-17, 570 Full-size MY 15, Crew XP 1000 6 900 MY 13-17, Crew XP 570 MY 15-16, Crew Diesel MY 14-17, Crew 570 Full-size MY 15



LARGE REAR VIEW MIRROR Large 4" x 10.5" convex mirrored surfac

WINDSHIELD WIPER KIT TOP SELLER

gives you a full spectrum viev » 2879969





HEATED STEERING WHEEL

· Comfort grip design delivers heat directly to your hands

XP 1000 6 900 MY 16-17, DIESEL MY 16-17, CREW XP 1000 6 900 MY 16-17, CREW DIESEL MY 16-17, 570 FULL-SIZE MY 16-17,

- CREW 570 FULL-SIZE MY 16-17
- Requires Battery Connection Cable for tallation. See page 24
- X P.000 8 900 MY 13-15, XP 570 MY 15, DIESEL MY 14-15, 570 FULL-SIZE MY 15, CREW XP 1000 8 900 MY 13-15, CREW XP 570 MY 15, CREW DIESEL MY 14-15, CREW 570 FULL-SIZE MY 15
- ⚠ Requires Battery Connection Cable for Installation. See page 24

XP 1000 6 900 MY 13-17, XP 570 MY 16, DIESEL MY 14-17, 570 FULL-SIZE MY 15, Crew XP 1000 6 900 MY 13-17, Crew XP 570 MY 16, Crew Diesel MY 14-17, Crew 570 Full-Size MY 15 A Requires Batter

» 2879754

GEAR UP FOR ANY JOB

Take what you want wherever you go. Designed to fit perfectly in the cargo bed of the full-size RANGER®, with a lockable drawer and built-in roto-molded handles for a better grip.

RANGER® GEAR VAULT NEW

STORAGE

- Keep your gear at the ready and take it where you need to get work done
- Rugged roto-molded construction is water resistant
- Designed for a perfect fit in the cargo bed for the Full-Size RANGER*, can also be used in other trucks
- Two easy-to-pull handles with locking middle handle
- Sliding drawer features 2 adjustable dividers that can be arranged or completely removed to meet your hauling needs
- Integrated top depressions allow for the exact fit for the Lock 8 Ride Dog Kennel, Polaris Northstar Coolers (30 8 60 qt.), 5-gallon buckets and more
- Easy to move out of the bed with two roller wheels along the rear bottom
- » 2882353

XP 1000 8 900 MY 13-17, XP 570 MY 16, DIESEL MY 14-17, 570 FULL-SIZE MY 15-17, CREW XP 1000 6 900 MY 13-17, CREW XP 570 MY 16, CREW DIESEL MY 14-17, CREW 570 FULL-SIZE MY 15-17





FRONT HOOD STORAGE RACK

- Front curve helps keep cargo
- in place when traveling
- Provides additional protection
- Fully integrated pivots to gain under-hood access

» 2881459 XP1000 6 900 MY 13-17, XP 570 MY 16, DIESEL MY 14-17, 570 FIII 1-517F MY 15-17 CRFW XP1000 6 900 MY 13-17

CREW XP 570 MY 16, CREW DIESEL MY 14-17, CREW 570 FULL-SIZE MY 15-17

Does not work with standard or extreme front brushguards.

LOCK & RIDE

NEW

LOCK & RIDE® CARGOMAX SYSTEM

- Comes standard with a support bar that ties to the two sides together for a sturdy cargo hold. Designed to attach to the Lock & Ride* Tip-Down Headache Rack for additional support and three-sided containment
- Adjustable utility hooks provide more options for hanging tools, cords or gear
- Two sides and a support bar included

» 2882177

XP 1000 8 900 MY 13-17, XP 570 MY 16, DIESEL MY 14-17, 570 FUL-51ZE MY 15-17, CREW XP 1000 8 900 MY 13-17, CREW XP 570 MY 16, CREW DIESEL MY 14-17, CREW 570 FULL-SIZE MY 15-17

LOCK & RIDE

EXCLUSIVE AND AVAILABLE ON ALL POLARIS* VEHICLES, LOCK & RIDE® ACCESSORIES LET YOU QUICKLY CHANGE FROM ONE TASK TO ANOTHER WITH HUNDREDS OF OPTIONS.

WITH THE FLIP OF A LEVER, LOCK & RIDE" PLUNGERS USE OUTWARD PRESSURE TO EXPAND FOR A SECURE FIT.











rangh Edmon

XP 570 MY MY 15-17

DELONS

 Rack tips down for additional storage solutions with space below and multiple tie-down points

LOCK & RIDE

- space below and multiple tie-down pointsLightweight and heavy-duty rack protects the cab
- of your RANGER" and lets you haul even more

LOCK & RIDE® TIP-DOWN HEADACHE RACK

• Works with Lock & Ride® Bed Rails

» 2881531

XP 1000 6 900 MY 13-17, XP 570 MY 16, DIESEL MY 14-17, 570 FULL-SIZE MY 15-17, CREW XP 1000 6 900 MY 13-17, CREW XP 570 MY 16, CREW DIESEL MY 14-17, CREW 570 FULL-SIZE MY 15-17

LOCK & RIDE® BED RAILS (NOT SHOWN)

- Heavy-duty steel construction with a rugged
- powder-coat finish
- Features several additional tie-down points for load securing options

» 2881532

X E001336 XP1000 6 900 MY13-17, XP570 MY16, DIESEL MY14-17, 570 FULL-SIZE MY 15-17, CREW XP1000 6 900 MY13-17, CREW XP570 MY16, CREW DIESEL MY14-17, CREW 570 FULL-SIZE

LOCK & RIDE® CARGO BED ENCLOSURE SYSTEM TOPSELLE

- Haul more with your RANGER and keep your items or gear protected from the elements
- Builds with Lock & Ride® anchors so it can store flat when not in use
- · Top can be used as a tonneau cove.

» 2881312

XP 1000 6 900 MY 13-17, XP 570 MY 16, DIESEL MY 14-17, 570 FULL-SIZE MY 15-17, CREW XP 1000 6 900 MY 13-17, CREW XP 570 MY 16, CREW DIESEL MY 14-17, CREW 570 FULL-SIZE MY 15-17 *Does not fit highlifter editions

Top can be removed and used for tonneau









LOCK & RIDE

LOCK & RIDE® CARGO BOX

STORAGE CONTINUED

- Lockable hinged lid provides full, easy access to cargo
- Durable polyethylene construction
 Sold individually: full-size RANGER* bed allows for up to 4 Cargo Boxes
- XP 1000 6 900 MY 13-17, XP 570 MY 16, DIESEL MY 14-17, 570 FULL-SYZE MY 15-17, CREW XP 1000 8 900 MY 13-17, CREW XP 570 MY 16, CREW DIESEL MY 14-17, CREW 570 FULL-SYZE MY 15-17

LOCK & RIDE

LOCK & RIDE® BED RACK

- · Cargo retention bar on front and back prevents gear from shifting
- · Offers multi-level storage options for multiple bed configurations
- · Multiple side rail mounting points for bungee cords and tie downs

XP 1000 & 900 MY 13-17, XP 570 MY 16, DIESEL MY 14-17, 570 FULL-SIZE MY 15-17, CREW XP 1000 & 900 MY



LOCK & RIDE

LOCK & RIDE® BED EXTENDER/DIVIDER

- Versatile use to extend or divide the cardo hox
- · Installs in any location in the box
- · Multiple tie-down points available to secure cargo

XP 1000 & 900 MY 13-17, XP 570 MY 16, DIESEL MY 14-17, 570 FULL-SIZE MY 15-17, CREW XP 1000 &





LOCK & RIDE

LOCK & RIDE® XL STORAGE BOX

- · Extra large storage capacity box with lid secured by four rubber clasps
- Includes internal dividers and reversible lid for additional tie-down points
- To secure in cargo bed use: Lock & Ride® D-Rings 2881545 and 2 Tie Down Straps (2859047-01/2859047-02/2871182)

» 2881128-070

XP 1000 & 900 MY 13-17, XP 570 MY 16, DIESEL MY 14-17, 570 FULL-SIZE MY 15-17, CREW XP 1000 & 900 MY 13-17, CREW XP 570 MY 16, CREW DIESEL MY

Step up your storage organization by adding up to 3 XL Bags



FIRE EXTINGUISHER

HOLDER NEW FALL 2016

Ouick release strap allows

XP 1000 & 900 MY 13-17, XP 570 MY

16, DIESEL MY 14-17, 570 FULL-SIZE MY 15-17, CREW XP 1000 8 900 MY

13-17. CREW XP 570 MY 16. CREW

DIESEL MY 14-17, CREW 570 FULL-

for easy use

» 2882158

LOCK & RIDE® D-RINGS

cords or straps

ALL RANGER® CARGO BOXES

» 2881545

Comes with two

· The most versatile Lock & Ride*

Accessory - add as many as you need

to secure your cargo with bungee



XL POLARIS PURSUIT® CAMO

» 2881131

LOCK & RIDE

LOCK & RIDE® **CHAINSAW MOUNT**

· Can be secured to the outside of the bed wall so your chainsaw is within reach at

» 2879354

XP 1000 & 900 MY 13-17, XP 570 MY 16, DIESEL MY 14-17, 570 FULL-SIZE MY 15-17, CREW XP 1000 G 900 MY 13-17, CREW XP 570 MY 16, CREW DIESEL MY 14-17, CREW 570 FULL-SIZE MY 15-17



RIDE & REPAIR

ALL RANGER MODELS

» 2881207

ESSENTIALS KIT

RATCHET TIE-DOWN STRAPS

» 2859047-01 | RED

» 2859047-02 | BLACK

TIE-DOWN STRAPS

» 2871181 | BLACK

XL TOOL BAG » 2881129





» 2881428

LOCK & RIDE® OUICKSTRAP

» 2882187 | SOLD AS PAIR

ALL RANGER® CARGO BOXES

NEW



RANGE BAG __N=W_

COOLER



- WIRE BASKET // N=W Finished in durable, food-safe, black rubber-coat

TravelLock

System

Integrated tie-down cleats

easily secure to any off-

road vehicle, boat or truck



EasyOut Drain System

Large, easy to

open plug for rapid

draining

- » 2882185 | 60 qt. (Shown)
- » 2882438 | 30 qt



NoSlip Rubber Feet

Firm placement

on any surface







COOLER WHEELS NEW FALL 2016 » 2882180 | 60 gt. (Not shown)

» 2882507 | 30 qt.

» 2882179 | 60 qt. (Shown)

IceLock

Airtight gasket along

the lid keeps cold air in

SEAT CUSHIONS NEW FALL 2016

60 Quart only BOTTLE OPENER ANAME

POLARIS NORTHSTAR® COOLER

» 2881259 | 60 qt. (Shown) » 2881315 | 30 qt.

PolarWall Insulation

Thick 2-inch

insulation ensure

premium cooling

ALL RANGER® MODELS

LOCK & RIDE® OUICKSTRAP NIN » 2882187



POLARIS NORTHSTAR ACCESSORIES

Two **Convenient Sizes**

30 Quart holds 18 cans

60 Quart holds 36 cans



ComfortCarry Handles

Carry a fully loaded

cooler with comfort

and ease

IFERIU

Our Polaris Northstar® coolers survive just

about anything - from extreme heat to a full-on

bear attack. Ice will stay cold for hours on end,

and anything inside will stay locked up tight.



DIVIDERS AND WAR

60 QUART Comes with two dividers 2882184

30 QUART · Comes with one divider

» 2882186

2017 POLARIS RANGER® ACCESSORIES & GARAGE

LOCK & LOAD UP

Elevate your game with Lock & Ride® hunting gear for your RANGER®. Prepare yourself for the hunt by keeping your gear, tools and guns organized and easily accessible.



Integrated top mounts holds Lock & Ride® Kennel, Northstar

» 2882353 XP.1000 8 900 MY 13-17, XP.570 MY 16, DIESEL MY 14-17, 570 FULL-SIZE MY 15-17, CREW XP 1000 8 900 MY 13-17, CREW XP 570 MY 16, CREW DIESEL MY 14-17, CREW 570 FULL-SIZE MY 15-17

LOCK & RIDE" DOG KENNEL NEW

LOCK & RIDE

· Rubber feet seamless fit in the indentations of the RANGER Gear

· Use the Lock & Ride QuickStrap to secure to the cargo bed.

Light weight with a molded handle in the top for easy carrying

XP 1000 6 900 MY 13-17, XP 570 MY 16, DIESEL MY 14-17, 570 FULL-SIZE MY 15-17, CREW XP 1000 6 900 MY 13-17, CREW XP 570 MY 16, CREW DIESEL MY 14-17, CREW 570 FULL-SIZE MY 15-17



You can use the Lock & Ride®

QuickStrap to secure Dog Kennel

to the cargo bed.

IN-CAB GUN MOUNT

- Holds two rifles or shotguns securely with soft rubber v-grips
- · Stock is secured in place with a rubber in-lay along the bottom of the rack
- » 2881537

570/500/ETX MY 15-17, LI-ION EV & EV MY 15-17, CREW 570 MY 15-17



LOCK & RIDE® GUN RACK 6 N = W FALL 2016

- · Adjustable to store guns at an angle or vertical (shown at angle)
- · Holds 6 rifles or shotguns securely with soft rubber v-grips
- · Stock is secured in place with a soft molded rubber in-lay along the
- · Rack can be adjusted into 3 positions based on firearm height

XP 1000 & 900 MY 13-17, XP 570 MY 16, DIESEL MY 14-17, 570 FULL-SIZE MY 15 17, CREW XP 1000 & 900 MY 13-17, CREW XP 570 MY 16, CREW DIESEL MY 14-17 CREW 570 FULL-SIZE MY 15-17



POLARIS PURSUIT® CAMO SXS FIELD COVER MINING

- Full-coverage camo print cover hides your side-x-side while in the field
- · Lightweight material protects your RANGER* from inclement weather
- » 2882160

FITS ALL 2/3 SEAT SXS VEHTCLES

Fits with Lock & Ride® CargoMax System (2882177) as shown



KOLPIN STRONGHOLD™ SYSTEM

Polaris is proud to partner with Kolpin® Powersports, an industry leader in off-road accessories and the premier name in gun boots and mounts. Our exclusive line of Kolpin® accessories are designed to fit and tested to work perfectly with your Polaris RANGER®.



ADD YOUR BOOT

- Secures virtually all models of firearms up to 52" in length along with bipods and optics
- Includes zippered soft carrying gun case
- · 2 separate storage compartments
- · Meets TSA quidelines for airline travel

FITS KOLPIN STRONGHOLD" AUTO-LATCH MOUNT

KOLPIN STRONGHOLD™ GUN BOOT® L MI=W

FITS KOLPIN STRONGHOLD" AUTO-LATCH MOUNT

ADD AUTO LATCH MOUNT



KOLPIN STRONGHOLD™ **AUTO - LATCH MOUNT**

- · Auto-latching design provides quick and secure Kolpin Stronghold™ product attachment to your ORV

FITS LOCK & RIDE® CARGOMAX SYSTEM (2882177)





KOLPIN STRONGHOLD™ PISTOL BOOT ANAMA

FITS KOLPIN STRONGHOLD" AUTO-LATCH MOUNT

» 2882429

ROD BOOT ANALY » 2882428

FITS KOLPIN STRONGHOLD" AUTO-LATCH MOUNT

KOLPIN STRONGHOLD™ ICE



POLARIS® GUN BOOT® BY KOLPIN®

- · Works with shotgun or rifle · Padded interior, dust-proof,
- water-resistant
- » BLACK | 2872677
- » MOSSY OAK* BREAK-UP | 2872677-419 ALL RANGER® MODELS





RHINO GRIP® XL BY KOLPIN®

» 2881574

570/500/ETX MY 15-17, LI-ION EV & EV MY 15-17, CREW 570 MY 15-17 Sold as a pair.

RUBBER STRAPS BY KOLPIN®

RHTNO GRIP° XL BY KOLPIN



LOCK & RIDE® DUAL **GUN BOOT MOUNT**

- · Mounted low along the top of the cargo box against the cab
- Securely holds 2 gun boots (sold separately)
- » 2877036



LOCK & RIDE® DUAL GUN BOOT MOUNT II

- · Mounted low along the top of the cargo box
- · Securely holds 2 gun boots (sold separately)
- » 2876148-458





LOCK & RIDE® SINGLE **GUN BOOT MOUNT**

 Mounted high to accommodate dog kennels and other cargo (not included)

- · Securely holds 2 gun boots (sold separately)
- » 2881049

570 FULL-SIZE MY 15-17, CREW XP 1000 & 900 MY 13-17 CREW XP 570 MY 16, CREW DIESEL MY 14-17, CREW 570



Get to work quickly with this 3-Point Hitch System and an array of attachments, including a rear blade, rake, disc plow and more.

BUILD YOUR HITCH SYSTEM

A. 3-POINT HITCH

- 3-Point Hitch System accommodates an array of attachments
- · Rocker-actuated lift system applies 300 lbs. of downward force, improving attachment performance
- » 2881567

XP 1000 & 900 MY 13-17, DIESEL MY 14-17, CREW XP 1000 & 900 MY 13-17, CREW DIESEL MY 14-17

B. 3-POINT HITCH SYSTEM FRAME SUPPORT BAR


- · Required for the 3-Point Hitch System to function with your RANGER®, this frame support bar provides added frame stability and support. It transfers the torque load from the hitch to the frame
- » 2881655

XP 1000 & 900 MY 13-17, DIESEL MY 14-17, CREW XP 1000 & 900 MY 13-17, CREW DIESEL MY 14-17

C. ACCESSORY TOOL BAR

- · Change from several implements in just minutes
- · Mounts to the 3-Point Hitch » 2881568

XP 1000 & 900 MY 13-17, DIESEL MY 14-17, CREW XP 1000 8 900 MY 13-17, CREW DIESEL MY 14-17



ADD ACCESSORIES

D. 48" REAR BLADE

- · Durable 48" x 13" steel blade with replaceable wear bar
- · Five-position angle adjustment
- · Easy single-pin
- mounting and detachment » 2881571

XP 1000 & 900 MY 13-17, DIESEL MY 14-17, CREW XP 1000 & 900 MY 13-17, CREW DIESEL MY 14-17

E. 60" LANDSCAPE RAKE

- · Heavy-duty, hardened
- 15/16" landscape tines
- · Five positions of adjustability for desired results
- · Wide 60" swath for maximum efficiency
- » 2881570

XP 1000 & 900 MY 13-17, DIESEL MY 14-17, CREW XP 1000 & 900 MY 13-17, CREW DIESEL

F. 54" DISC PLOW

- $\boldsymbol{\cdot}$ Live axle features two gangs of four cutting discs each
- · Five adjustment angles to accommodate different soil types and conditions
- · Rugged steel construction and wide 54" design

» 2881569

XP 1000 & 900 MY 13-17, DIESEL MY 14-17, CREW XP 1000 & 900 MY 13-17, CREW DIESEL





LOCK & RIDE® BOOMLESS UTILITY SPRAYER -60 GALLON

XP 1000 8 900 MY 13-17, XP 570 MY 16, DIESEL MY 14-17, 570 FULL-SIZE MY 15-17, CREW XP 1000 6 900 MY 13-17, CREW XP 570 MY 16, CREW DIESEL MY 14-17, CREW 570 FULL-SIZE MY 15-17

LOCK & RIDE® BOOM UTILITY SPRAYER -40 GALLON (NOT SHOWN)

» 2880637

XP1000 8 900 MY 13-17, XP 570 MY 16, DIESEL MY 14-17, 570 FULL-SIZE MY 15-17, CREW XP 1000 6 900 MY 13-17, CREW XP 570 MY 16, CREW DIESEL MY 14-17, CREW 570 FULL-SIZE MY 15-17











STANDARD BRUSHGUARDS TOP SELLER

· Protect front bodywork and headlights

- Provide rear of vehicle with reliable protection on and off the trail
- » FRONT | 2878839

» REAR | 2878840

 $\rm XP\,1000\,6\,900\,MY\,13-17, XP\,570\,MY\,16, DIESEL\,MY\,14-17, 570\,FULL-SIZE\,MY\,17, CREW\,XP\,1000\,6\,900\,MY\,13-17, CREW\,XP\,570\,MY\,16, CREW\,DIESEL\,MY\,14-17, CREW\,570\,FULL-SIZE\,MY\,17$





EXTREME BRUSHGUARDS

· Durable matte black finish, rugged styling

- Integrated mounting holes for easy installation of lights
- · Protects grille with extra-wide vertical bars
- · Provide vehicle with reliable protection on and off the trail
- » FRONT | 2879201
- » REAR | 2878842

 $\rm XP\,1000\,6\,900\,MY\,13-17, XP\,570\,MY\,16, DIESEL\,MY\,14-17, 570\,FULL-SIZE\,MY\,17, CREW\,XP\,1000\,6\,900\,MY\,13-17, CREW\,XP\,570\,MY\,16, CREW\,DIESEL\,MY\,14-17, CREW\,570\,FULL-SIZE\,MY\,17$

*Rear Brushguard does not fit Highlifter Editions

HMW A-ARM GUARDS

- Strong, ¼" thick, durable, lightweight HMW (high-molecular weight) polyethylene construction helps protect against off-road impacts
- Molded specifically for the RANGER XP® front suspension for proper installation, a sure fit & low-profile presence
- · Easy bolt-on design with mounting hardward included
- » FRONT | 2880553
- » REAR | 2880554

XP 1000 6 900 MY 13-17, XP 570 MY 16, DIESEL MY 14-17, 570 FULL-SIZE MY 15, CREW XP 1000 6 900 MY 13-17, CREW XP 570 MY 16, CREW DIESEL MY 14-17, CREW 570 FULL-SIZE MY 15

HMW SKID PLATE

- Strong, ¼" thick lightweight HMW (high-molecular weight) polyethylene construction withstands off-road impacts, protecting vehicle components
- Molded specifically for the RANGER XP $^{\circ}$ Underbody for proper installation, a sure fit & low-profile presence
- · Bolts quickly & easily into designated,
- integrated installation locations

XP1000 6 900 MY 13-17, XP 570 MY 16, DIESEL MY 14-17, 570 FULL-SIZE MY 15, CREW XP 1000 6 900 MY 13-17, CREW XP 570 MY 16, CREW DIESEL MY 14-17, CREW 570 FULL-SIZE MY 15



XP NERF BARS

- · Durable, stamped plate steel construction Provides additional protection to side of vehicle
- · Integrated boot scraper helps keep interior clean
- » 2878843

XP 1000 6 900 MY 13-17, XP 570 MY 16, DIESEL MY 14-17, 570 FULL-SIZE MY 15



XP CREW NERF BARS

» 2879622


CREW XP 1000 & 900 MY 13-17, CREW XP 570 MY 16, CREW DIESEL MY 14-17, CREW 570 FULL-SIZE MY 15



UNDER BOX MUD GUARD/FENDER FLARE

- Extends over rear tires to block spray and debris kicked up by tires
- Guards keep the underside of the vehicle cleaner » 2880552

XP1000 & 900 MY 13-17, XP 570 MY 16, DIESEL MY 14-17, 570 FULL-SIZE MY 15-17, CREW XP 1000 & 900 MY 13-17, CREW XP 570 MY 16, CREW DIESEL MY 14-17, CREW 570 FULL-SIZE MY



BUILD YOUR CANVAS CAB

ADD A ROOF

CANVAS ROOF/REAR PANEL

- · Constructed from premium, mold-resistant polyester with UV stabilizers
- · Durable, heat-sealed vinyl window for crack resistance
- · Heavy-duty cinch-tight buckles for a snug, secure fit
- » 2876961-067
- 570 FULL-SIZE MY 16-17
- » 2877833-067

570 FULL-SIZE MY 16-17, CREW 570 FULL SIZE MY 16-17

ADD A WINDSHIELD

POLY WINDSHIELD (HARD COAT)

- · Optical-grade, .236" -thick polycarbonate for outstanding protection and visibility
- · Scratch-resistant hard coating for enhanced durability

570 FULL-SIZE MY 16-17, CREW 570 FULL SIZE MY 16-17

ADD DOORS

RANGER® CANVAS DOORS

- · Constructed from premium, mold-resistant polyester
- with UV stabilizers
- · Durable, heat-sealed vinyl window for crack resistance
- · Zip-down windows for adjustable ventilation

570 FULL-SIZE MY 16-17, CREW 570 FULL SIZE MY 16-17





SPORT ROOF

- · Lightweight, rugged polyethylene construction
- Offers protection from sun and rain

570 FULL-SIZE MY 16-17

CREW SPORT ROOF

» 2878755


570 FULL-SIZE MY 16-17

BIMINI SOFT TOP

- · Tight-fitting canvas soft top with easy
- · Lightweight 600 denier, solution-dyed polyester construction
- » 2876963-067

570 FULL-SIZE MY 16-17





POLY WINDSHIELD (GENERAL PURPOSE)

- Optical-grade, .236"-thick polycarbonate for outstanding protection and visibility
- Features minimal perimeter framework for full visibility

570 FULL-SIZE MY 16-17, CREW 570 FULL SIZE MY 16-17

LOCK & RIDE® Pro Fit HALF WINDSHIELD

• Durable, optical-grade .177" thick polycarbonate for impact resistance

- · Half-height design delivers improved airflow for hot/dusty conditions · Retains sporty, rugged look
- » 2878756

570 FULL-SIZE MY 16-17, CREW 570 FULL SIZE MY 16-17

POLY REAR PANEL

- · Constructed from thick
- impact resistant polycarbonate
- Scratch resistant for years of clear vision
- Delivers protection from the elements
- and a quieter ride
- · Contoured design eliminates perimeter framework for full rearward visibility

570 FULL-SIZE MY 16-17, CREW 570 FULL SIZE MY 16-17



BRUSHGUARDS

- · Provides frontal impact resistance and headlight protection
- · Durable, scratch-resistant black powder-coated finish
- · Does not interfere with rear cargo drop gate
- » REAR BRUSHGUARD | 2881661

570 FULL-SIZE MY 16-17, CREW 570 FULL SIZE MY 16-17











EVERY ADVANTAGE

Take your hunt further by outfitting your RANGER® with the right gear to get you to the furthest potholes, lushest fields and the wildest terrain. Hide in plain sight using the Lock & Ride® Pro Fit Sport Roof and Doors featuring Polaris-Pursuit® Camo pattern. Plus, keep your gear organized with ample cargo space and keep your guns dry in Polaris® Gun Boots by Kolpin[®]. Bring your companion and stalk any prey-only with Polaris Engineered Ac





RANGER® 570 POLARIS PURSUIT® CAMO

- A. POLARIS* PRO HD 4500 LB. WINCH 2881670
- B. TIP-OUT GLASS WINDSHIELD 2880442
- C. LOCK & RIDE* Pro Fit POLY SLIDING WINDOW DOORS POLARIS PURSUIT* CAMO 2880636
- D. LOCK & RIDE" Pro Fit SPORT ROOF POLARIS PURSUIT" CAMO 2880634
- E. LOCK & RIDE® DUAL GUN BOOT MOUNT 2877709
- F. POLARIS' GUN BOOT BY KOLPIN' BLACK 2872677
- G. LOCK & RIDE Pro Fit GLASS REAR PANEL 2879965
- H. LOCK & RIDE® DOG KENNEL 2882354





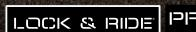
INDUSTY-LEADING INTEGRATION STARTS AT THE FRAME

KEEP GOING ALL YEAR ROUND

Using the Lock & Ride® Pro Fit chassis channel design, every cab system features a weatherproof gasket seal to keep the elements out and clean air in.

Every Polaris Engineered Accessory" was built by the same hands that designed your RANGER", giving you unparalleled and seamless integration. With the Lock & Ride" Pro Fit cab frame, mounting locations are built right in, ensuring all cab components fit perfectly, seal tight and install easily.





SO° TWIST-OF-A-HANDLE INSTALLATION

EASY-ON, EASY-OFF

Forget about spending entire afternoons bolting your cab together. With the Lock & Ride* Pro Fit cab system, you can add or remove entire portions of your cab in a matter of seconds without tools.



LX CAB SYSTEM

THE BEST VENTILATION FROM

from the field to the hunt, and beyond.



LOCK & RIDE" Pro Fit STEEL ROOF | 2879954 TIP-OUT GLASS WINDSHIELD | 2880442 LOCK & RIDE" Pro Fit GLASS REAR PANEL | 2879965 LOCK & RIDE® Pro Fit POLY DOORS | 2879968

570/500/ETX MY 15-17, LI-ION EV & EV MY 15-17

SX CAB SYSTEM

THE PERFECT BALANCE OF PROTECTION,



LOCK & RIDE" Pro Fit SPORT ROOF | 2882287 TOPSELLER LOCK & RIDE" Pro Fit GLASS WINDSHIELD | 2881783 / TOP SELLER LOCK & RIDE* Pro Fit GLASS REAR PANEL | 2879965 LOCK & RIDE® Pro Fit POLY DOORS | 2879962 570/500/ETX MY 15-17, LI-ION EV & EV MY 15-17

X CAB SYSTEM

THE QUICKEST INSTALLATION



LOCK & RIDE" Pro Fit SPORT ROOF | 2882287 TOPSELLER LOCK & RIDE" Pro Fit POLY WINDSHIELD | 2879960 TOPSELLER LOCK & RIDE* Pro Fit POLV REAR PANEL | 2879812 LOCK & RIDE® Pro Fit CANVAS DOORS | 2879963 570/500/ETX MY 15-17, LI-ION EV & EV MY 15-17

LX CREW CAB SYSTEM



LOCK & RIDE* Pro Fit CREW STEEL ROOF | 2879955 LOCK & RIDE" Pro Fit GLASS WINDSHIELD | 2881783 LOCK & RIDE" Pro Fit GLASS REAR PANEL 1 2879965 LOCK & RIDE® Pro Fit CANVAS DOORS | 2879963 LOCK & RIDE" Pro Fit CREW CANVAS REAR DOORS | 2879964 » 2859438 CREW 570 MY 15-17

X CREW CAB SYSTEM

Choose from an industry-leading lineup of complete cab systems or customize your own.



LOCK & RIDE* Pro Fit POLY WINDSHIELD | 2879960 400 LOCK S RIDE* Pro Fit POLV REAR PANEL | 2879812 LOCK & RIDE* Pro Fit CANVAS DOORS | 2879963 LOCK & RIDE" Pro Fit CREW CANVAS REAR DOORS | 2879964 CREW 570 MY 15-17

2017 POLARIS RANGER® ACCESSORIES & GARAGE POLARIS.COM/SHOP 45

MEETS PROTECTION





SEALED COVERAGE

Just as roof shingles overlap for seamless coverage, these easyto-install roofs extend over the tops of all other cab components to create a sealed enclosure.



QUIETER RIDE

Roofs with sound-absorbing liners help cut in-cab noise by 60% at idle and by 40% at 20 mph.



KEEP MOISTURE MOVING

Keep precipitation moving with integrated roof water channels.



REVOLUTIONARY INSTALLATION

Lock & Ride® Pro Fit roofs install directly into mounting points in the cab frame, providing the easiest installation and a

POLARIS.COM/SHOP





TIP-OUT GLASS WINDSHIELD

- · Tip-out design allows for open-air freedom or a tight seal
- » 2880442 570/500/ETX MY 15-17, LI-ION EV 8 EV MY 15-17, CREW 570 MY 15-17



LOCK & RIDE® Pro Fit GLASS WINDSHIELD

- · Provides the highest level of scratch resistance » 2881783
- 570/500/ETX MY 15-17, LI-ION EV & EV MY 15-17, CREW 570 MY 15-17

GLASS

Superior OPTICAL CLARITY for a clear view

Laminate safety glass material **PROTECTS FROM SCRATCHES and** provides automotive-level visibility

CURVED GLASS

Automotive-style curved glass provides the best fit and finish, improved interior sound dampening and optimized



Windshields are curved to fit the LOCK & RIDE" Pro Fit cab frame for a perfect fit and seamless finish

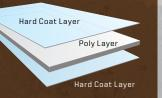
POLY

Lightweight and flexible material is **IMPACT RESISTANT**, providing long term value and protection

> **Guarantees a TIGHT SEAL to** keep out rain and dust.

HARD-COAT

Give your poly windshield an extra defense boost. By selecting a scratch-resistant hard coat poly windshield, hard coat is 30X MORE SCRATCH RESISTANT than regular poly, you'll be able to handle whatever your ride can throw at you.



POLY TIP-OUT WINDSHIELD

· 2-position adjustability controls the cab airflow

» 2879959 570/500/ETX MY 15-17, LI-ION EV & EV MY 15-17, CREW 570 MY 15-17



LOCK & RIDE® PRO FIT HARD COAT POLY FLIP DOWN WINDSHIELD // N=1/1/

for some protection with maximum ventilation

570/500/ETX MY 15-17, LI-ION EV & EV MY 15-17, CREW 570 MY 15-17



LOCK & RIDE® Pro Fit POLY WINDSHIELD

» 2880204 | HARD COAT » 2879960 | GENERAL PURPOSE

570/500/ETX MY 15-17, LI-ION EV & EV MY 15-17, CREW 570 MY 15-17



LOCK & RIDE Pro Fit HALF WINDSHIELD

· 0.177"-thick polycarbonate provides impact resistance and air flow into the cab

570/500/ETX MY 15-17, LI-ION EV 8 EV MY 15-17, CREW 570 MY 15-17


LOCK & RIDE® Pro Fit WINDSHIELD ADVANTAGES



LOCK & RIDE

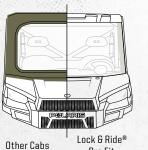
REVOLUTIONARY INSTALLATION

Windshields install easily in and lock securely in place using Lock & Ride® technology.



LAMINATE GLASS

Every Polaris® glass windshield is made from durable laminate safety glass, meaning no shatter during impact and superior scratch resistance over poly windshields.



IMPROVED VISIBILITY

There's low profile exterior framework on the windshields, so riders enjoy a full, unobstructed field of vision.



AIRTIGHT GASKET SEAL

Our windshields feature 360° airtight gasket seals to keep drafts and moisture out of

Gasket runs the perimeter of windshield for a solid 360° seal

UNPRECEDENTED **VENTILATION OPTIONS**

Polaris® offers the industry's most complete selection of doors for every application and use. Choose from sliding poly doors or zip down canvas.



Other Cabs Lock & Ride® Pro-Fit

SOUND DAMPENING DOOR LINERS

Doors with optional sound-absorbing liners reduce help cut in-cab noise by 60% at idle and by 40% at 20 mph.



REVOLUTIONARY INSTALLATION

Using Lock & Ride® Pro Fit technology, adding or removing your doors is as simple as dropping them in and pulling them off. Easy, convenient, and takes only seconds.

POLARIS.COM/SHOP

COMPLETE YOUR CAB SYSTEM

Heavy-duty tube frames with hard molded shells and cab seal kits for the best all-weather protection





LOCK & RIDE® Pro Fit POLY SLIDING WINDOW DOORS

- · Sliding window for customizable ventilation
- » BLACK | 2879962
- » CAMO | 2880636

570/500/ETX MY 15-17, LI-ION EV 8 EV MY 15-17, CREW 570 MY 15-17

LOCK & RIDE

Lightweight, durable protection with adjustable zipper ventilation and see through bottom panel zipper ventilation and see through bottom panel



REAR

LOCK & RIDE® Pro Fit CANVAS REAR DOORS - CREW

- · Durable UV protected vinvl material
- · Zippered window for customizable ventilation
- · Roll down and secure the window for full ventilation
- CREW 570 MY 15-17

Recommended to use CREW Cab Seal Kit 2880883

SEAL OUT THE SWIRL

Take your cab system one step further by adding an essential rear panel to the mix. Guaranteed to provide a tight seal, rear panels help protect you from the elements and reduce dust swirl effect brought on by only having a windshield. Take a look and pick the right rear panel for you.









LOCK & RIDE® Pro Fit POLY REAR PANEL

· Strong, .236" thick polycarbonate provides outstanding

LOCK & RIDE® Pro Fit GLASS REAR PANEL

- Durable, tempered laminate glass provides high
- level of scratch resistance » 2879965
- 570/500/ETX MY 15-17, LI-ION EV 8 EV MY 15-17, CREW 570 MY 15-17

REAR PANELS

GLASS

Superior OPTICAL CLARITY for a clear view.

PROTECTION from dust

Durable, laminate safety glass PROTECTS FROM SCRATCHES and provides automotive-level visibility

impact and scratch resistance

570/500/ETX MY 15-17, LI-ION EV 8 EV MY 15-17, CREW 570 MY 15-17

» 2879812

Lightweight and flexible material is IMPACT -RESISTANT, providing long term value and protection

Guarantees a TIGHT SEAL to prevent dust swirls and moisture from getting in

LOCK & RIDE® Pro Fit REAR PANELS ADVANTAGES

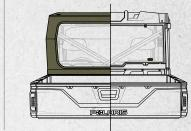






REVOLUTIONARY INSTALLATION

Rear panels install easily in designated attachment locations and lock securely in place using Lock & Ride® technology.



IMPROVED VISIBILITY

In-frame installation eliminates the need for exterior framework, so riders enjoy full, uncompromised rearward visibility.




Gasket runs the perimeter of

panel for a solid 360° seal

AIRTIGHT GASKET SEAL

Our windshields feature 360° airtight gasket seals to keep drafts and moisture out of your cab.



LAMINATE GLASS

Every Polaris® glass panel is made from durable laminate safety glass, meaning no shatter during impact and superior scratch resistance over poly panels.



· Durable UV protected vinyl material

Zippered window for customizable ventilation

· Roll down and secure the window for full ventilation

» 2879963

570/500/ETX MY 15-17, LI-ION EV 8 EV MY 15-17, CREW 570 MY 15-17

2017 POLARIS RANGER ACCESSORIES & GARAGE



RIDE IN COMFORT

Add even more functionality and comfort to your RANGER® with cab comfort accessories. Enjoy premium automotive features such as heated steering wheels and dome lights, or navigate the job site with ease thanks to a rear view camera mirror or horn kit.

A Battery Connection Cable is required for Polaris RANGER® models that do not come stock with a winch for the installation of a Windshield Wiper Washer Kit, Heater & Defrost Kit. (Mid-Size, 2879685 or Mid-Size Crew, 2880929)

SEE AUDIO ACCESSORIES - PAGE 72

EPS KIT (ELECTRIC POWER STEERING)

- Enjoy smooth, easy, precise responsive automotive quality power steering
- EPS provides a light steering feel in all situations, including low-speed maneuvering through challenging terrain
- 570 MY 15-17, CREW 570 MY 15-17, ETX 15, LI-ION EV & EV MY 15-17

LOCK & RIDE® CAB SEAL KIT

» 2879385 | 2 Seat 570/500/ETX MY 15-17, LI-ION EV & EV MY 15-17

» 2879657 | Crew - Rear CREW 570 MY 15-17 Requires 2879385 for front.

AUXILIARY BATTERY KIT

• Recommended to use up to two batteries » 2880555 EV MY 15-17 » 2879031

Requires 4010630 Battery Up To Two Batteries











LOCK & RIDE

EXCLUSIVE AND AVAILABLE ON ALL POLARIS® VEHICLES, LOCK & RIDE® ACCESSORIES LET YOU OUICKLY CHANGE FROM ONE TASK TO ANOTHER WITH HUNDREDS OF OPTIONS.

WITH THE FLIP OF A LEVER, LOCK & RIDE® PLUNGERS USE OUTWARD PRESSURE TO EXPAND FOR A SECURE FIT.









LOCK & RIDE® TIP DOWN HEADACHE RACK **■N=W**

- Tip-Down feature converts from rear cab protection versatile bed rack
- Designed to accept multiple accessories including cooler, storage box, and more
- » 2879976

570/500/ETX My 15-17 , LI-Ton EV & EV MY 15-17 , CREW 570 My 15-17

LOCK & RIDE® BED RAILS ANAW

- · Heavy-duty steel construction with a rugged powder-coat finish
- \cdot Features several additional tie-down points for load securing options
- » 2882053

570/500/ETX MY 15-17, LI-ION EV & EV MY 15-17, CREW 570 MY 15-17

LOCK & RIDE® CARGOMAX SYSTEM NEW

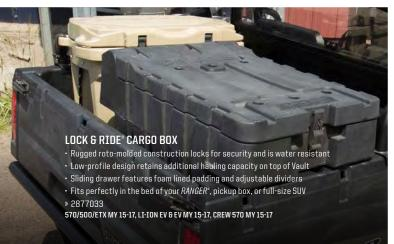
- $\boldsymbol{\cdot}$ Comes standard with a support bar that ties to the two sides together for a sturdy cargo hold
- · Adjustable utility hooks provide more options for hanging tools, cords or gear
- · Two sides and a support bar included















LOCK & RIDE® XL STORAGE BOX

- Extra large storage capacity box with lid secured by four rubber clasps
- Includes internal dividers and reversible lid
- Use with internal storage bags to organize your gear
- Dimensions: 37"x16"x21"

» 2881128-070

XP 1000 & 900 MY 13-17, XP 570 MY 15-16, DIESEL MY 14-17, 570 FULL-SIZE MY 15-17, CREW XP 1000 & 900 MY 13-17, CREW XP 570 MY 15-16, CREW DIESEL MY 14-17, CREW 570 FULL-SIZE MY 15-17, 570/500/ ETX MY 15-17, LI-ION EV & EV MY 15-17, CREW 570

Insert up to 3 XL accessory bags in box for additional organized storage



XL SOFT SIDE COOLER » 2881428



XL TRAIL BAG » 2881130



XL TOOL BAG





XL POLARIS PURSUIT® **CAMO RANGE BAG**

» 2881131



TIE-DOWN RATCHET STRAPS

- » 2859047-01 | RED
- » 2859047-02 | BLACK



TIE-DOWN STRAPS

» 2871181 | BLACK



LOCK & RIDE" QUICKSTRAP

» 2882187 | SOLD AS PAIR ALL RANGER® CARGO BOXES



LOCK & RIDE® D-RINGS

- Enable easy attachment of ratcheting straps or bungee cords
- » 2881545 | SOLD AS PAIR
- ALL RANGER® CARGO BOXES



LOCK & RIDE

LOCK & RIDE® **CHAINSAW MOUNT**

» 2879354

XP1000 6 900 MY 13-17, XP 570 MY 15-16, DIESEL MY 14-17, 570 FULL-SIZE MY 15-17, CREW.XP 1000 6 900 MY 13-17, CREW.XP 570 MY 15-16, CREW DIESEL MY14-17, CREW 570 FULL-SIZE MY 15-17,570/500/ETX MY 15-17, LI-ION EV 8 EV MY 15-17, CREW 570 MY 15-17



FIRE EXTINGUISHER

HOLDER NEW FALL 2016

 Quick release strap allows for easy access » 2882158 570/500/ETX MY 15-17, LI-ION EV & EV MY 15-17, CREW 570 MY 15-17



UNDER SEAT STORAGE BOX

570/500/ETX MY 15-17, LI-ION EV & EV MY 15-17, CREW 570 MY 15-17



RIDE & REPAIR ESSENTIALS KIT

» 2881207 ALL RANGER® MODELS

LOCK & LOAD UP Take your pursuit further and ready up for the day ahead. Organize your gear with Kolpin Stronghold™ gun boots and mounts, and keep your RANGER® dry and protected while you're out in the field with the all-new Polaris Pursuit® Camo Cover.



IN-CAB GUN MOUNT

- Designed to hold two firearms, rifles or shotguns securely with soft rubber V-grips and straps
- · Stock is secured with a soft molded rubber inlay

570/500/ETX MY 15-17, LI-ION EV & EV MY 15-17,



You can use the Lock & Ride®

QuickStrap to secure Dog Kennel to the cargo bed

LOCK & RIDE

versatility and removal.

Drain holes in the bottom

LOCK & RIDE® DOG KENNEL NEW

Rubber feet seamlessly fit in the indentations of the *RANGER* Gear Vault for a secure fit

Lightweight with a molded handle in the top for easy carrying

· Ideal for medium or large breed hunting dogs or family pets.

570/500/ETX MY 15-17, L1-10N EV 8 EV MY 15-17, CREW 570 MY 15-17 & FULL SIZE SEE PAGE 30

POLARIS® PURSUIT CAMO SXS

· Lightweight and easy to transport

FITS ALL 2/3 SEAT SXS VEHICLES AND LOCK & RIDE® CARGOMAX SYSTEM

• Full coverage camo print cover "hides" your side-x-side

FIELD COVER ANAME

while in the field

Measures 34"x24" allowing you to fit two side-by-side

· High-tension spring door opens from either side for

LOCK & RIDE® GUN RACK 6 N= W FALL 2016

- Adjustable to store guns at an angle or vertical (shown at angle) · Holds 6 rifles or shotguns securely with soft rubber V-grips
- · Stock is secured in place with a soft molded rubber in-lay along the bottom of the rack
- · Rack can be adjusted into 3 positions based on the height

» 2882159

570/500/ETX MY 15-17, LI-ION EV 8 EV MY 15-17, CREW 570 MY 15-17 8 FULL SIZE SEE PAGE 30



KOLPIN STRONGHOLD™ SYSTEM

Polaris is proud to partner with Kolpin® Powersports, an industry leader in off-road accessories and the premier name in gun boots and mounts. Our exclusive line of Kolpin® accessories are designed to fit and tested to work perfectly with your Polaris RANGER®.



ADD YOUR BOOT

- Secures virtually all models of firearms up to 52" in length along with bipods and optics
- Includes zippered soft carrying gun case
- · 2 separate storage compartments
- · Meets TSA guidelines for airline travel

FITS KOLPIN STRONGHOLD" AUTO-LATCH MOUNT

KOLPIN STRONGHOLD™ GUN BOOT® L MI=W

FITS KOLPIN STRONGHOLD" AUTO-LATCH MOUNT

ADD AUTO LATCH MOUNT



KOLPIN STRONGHOLD™ **AUTO - LATCH MOUNT**

- · Auto-latching design provides quick and secure Kolpin Stronghold™ product attachment to your ORV

FITS LOCK & RIDE® CARGOMAX SYSTEM (2882177)





» 2882429

BOOT ANAMA



FITS KOLPIN STRONGHOLD™ AUTO-LATCH MOUNT

LOCK & RIDE

KOLPIN STRONGHOLD™ ICE ROD BOOT

» 2882428

FITS KOLPIN STRONGHOLD" AUTO-LATCH MOUNT



POLARIS® GUN BOOT BY KOLPIN®

- Works with shotaun or rifle
- · Padded interior, dust-proof,
- water-resistant
- » BLACK | 2872677
- » MOSSY OAK® BREAK-UP | 2872677-419 FITS POLARIS' LOCK & RIDE' GUN BOOT MOUNTS





RATCHETING RHINO GRIP® XL BY KOLPIN®

» 2881575 ALL RANGER® MODELS Sold as a pair



RHINO GRIP® XL BY KOLPIN® » 2881574

ALL RANGER® MODELS Sold as a pair

RUBBER STRAPS BY KOLPIN®

» 2881621 RHINO GRIP° XL BY KOLPIN Sold as a pair

LOCK & RIDE® DUAL GUN BOOT MOUNT

- · Mounted high to accommodate dog kennels and other cargo
- Securely holds 2 gun boots (sold separately)

570/500/ETX MY 15-17, LI-ION EV & EV MY 15-17, CREW 570 MY 15-17

2017 POLARIS RANGER° ACCESSORIES & GARAGE POLARIS.COM/SHOP 57

PROTEGI

The best way to protect your RANGER® is with super-tough Polaris® bumpers and guards. They're engineered for easy, secure installation and protect lights, bodywork and suspensions.



Polaris Northstar® coolers survive just about anything-from extreme heat to a full-on bear attack. Ice will stay cold for hours on end, and anything inside will stay locked up tight



POLARIS NORTHSTAR® COOLER

* P*LARIS

NORTHSTAR

COOLER

» 2881259 | 60 qt. (Shown) » 2881315 | 30 qt ALL RANGER MODELS



Two **Convenient Sizes**

30 Quart holds 18 cans 60 Quart holds 36 cans



ComfortCarry Handles

Integrated tie-down cleats Carry a fully loaded cooler with comfort easily secure to any offand ease road vehicle, boat or truck

TravelLock System



EasyOut Drain System

Large, easy to open plug for rapid



NoSlip Rubber Feet

Firm placement

on any surface



PolarWall Insulation

Thick 2-inch insulation ensure premium cooling



IceLock

Airtight gasket along the lid keeps cold air in

HMW A-ARM GUARDS

- · Lightweight HMW (high-molecular weight) polyethylene construction protects against
- off-road impacts · Molded specifically for the
- RANGER* front suspension · Mounting hardware included
- » FRONT | 2880550
- » REAR | 2880551

570/500/ETX MY 15-17. LI-ION EV & EV MY 15-17. CREW





STANDARD BRUSHGUARDS

- · Strong 1.25" (3.2cm) diameter steel tube construction
- Protect front bodywork and headlights
- Protect the rear of vehicle with reliable protection on and off the trail
- » FRONT | 2879973
- » REAR | 2879972

570/500/ETX MY 15-17, LI-ION EV & EV MY 15-17, CREW 570 MY

NERF BARS

- · Durable, stamped plate steel construction
- · Provides additional protection to side of vehicle.
- Integrated boot scraper helps keep interior clean
- 570/500/ETX MY 15-17, LI-ION EV & EV MY 15-17

CREW NERF BARS

» 2880333





WIRE BASKET // N=W

- · Finished in durable, food-safe, black
- » 2882185 | 60 qt. (Shown)
- » 2882438 | 30 qt.



DIVIDERS ANAMA

- 60 QUART (Shown)
- » 2882184
- 30 QUART » 2882186





COOLER WHEELS N=W FALL 2016

SEAT CUSHIONS / N= // FALL 2016

» 2882180 | 60 gt. (Not shown) 60 qt. only

BOTTLE OPENER ///

» 2882183 All Coolers or other suitable surface

LOCK & RIDE® OUICKSTRAP NIN

» 2882187 All Coolers, RANGER*, Polaris GENERAL*

2017 POLARIS RANGER® ACCESSORIES & GARAGE POLARIS.COM/SHOP



PRO HEAVY DUTY SERIES

PREMIUM FEATURES FOR **HEAVY-DUTY PULLING POWER**

PRO HEAVY DUTY SERIES

POLARIS° PRO HD 6000 LB. WINCH

· High-quality polished aluminum fairlead

· Fully sealed contactor, motor and drivetrain

· Auto-stop technology-ideal for snow plowing applications

· Rocker switch control in cab; Polaris* Wireless Winch Remote included

XP 1000 6 900 MY 13-17, XP 570 MY 16, DIESEL MY 14-17, 570 FULL-SIZE MY 15, CREW XP 1000 6 900 MY 13-17, CREW XP 570 MY 16, CREW DIESEL MY 14-17, CREW 570 FULL-SIZE MY 15

» 2879316 POLARIS" WINCHES ONLY

• 50' of 6mm premium high strength synthetic rope

6000 lbs. of pulling capacity

WINCH ACCESSORIES

COOO LIB.

Heavy-Duty series features plus:

ALUMINUM FAIRLEAD

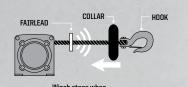
· Extends rope life, corrosion-resistant

SYNTHETIC ROPE

· Superior flexibility, great strength, lightweight

AUTO-STOP TECHNOLOGY

- · Stops winch at end of pull, prevents driveline stress
- · Great for plowing, prevents overlifting
- · Winch stops when collar on rope contacts fairlead



ONLY POLARIS ENGINEERED" WINCHES PROVIDE

EXTREME DURABLITY

Featuring cut steel gears and steel spools to withstand higher loads,

FULLY SEALED

Winches and contactors are built for use in the harshest conditions. IP67-rated to be dustproof and waterproof.

BUILT FOR YOUR MACHINE

With components designed and manufactured specifically for your vehicle, installation is simple and

AUTO-STOP TECHNOLOGY

Featured on Polaris® PRO HD winches, Auto-stop technology increases the life of your winch and makes plowing a breeze by stopping the winch when the hook is fully retracted.

1 YEAR WARRANTY Fully backed by Polaris" with

a 1 year warranty.



HEAVY DUTY SERIES

HEAVY-DUTY PULLING POWER

- · Cut steel gears for improved durability
- Steel spool can handle extreme loads
- 40% quieter near-silent free spooling
- · Sealed motor and drivetrain
- · Low-voltage contactor
- Integrated wiring and mount plates ensure perfect fit

FULL-SIZE

FULL-SIZE PRO HEAVY DUTY SERIES MID-SIZE & 570 FULL-SIZE

4500 LB.



POLARIS® PRO HD 4500 LB. WINCH

- 4500 lbs. of pulling capacity
- · Auto-stop technology-ideal for snow plowing applications · 50' of 6mm premium high strength synthetic rope
- · High-quality polished aluminum fairlead
- · Fully sealed contactor, motor and drivetrain

XP 1000 & 900 MY 13-17, XP 570 MY 16, DIESEL MY 14-17, 570 FULL-SIZE MY 15, CREW XP 1000 & 900 MY 13-17, CREW XP 570 MY 16, CREW DIESEL MY 14-17, CREW 570 FULL-SIZE MY 15

570 FULL-SIZE MY 16-17, 570/500/ETX MY 15-17, LI-ION EV 8 EV MY 15-17, CREW 570 MY 15-17, CREW 570 FULL-SIZE MY 16-17

FULL-SIZE

I-IID HEAVY DUTY SERIES

4500 LB.



POLARIS® HD 4500 LB. WINCH

(INTEGRATED MOUNT)

- 4500 lbs. of pulling capacity
- Fully-sealed contactor, motor and drivetrain
- 50' of 7/32" high strength steel cable · Durable corrosin-resistant finish
- » 2881667

XP 1000 & 900 MV 13-17 XP 570 MV 16 DIESEL MY 14-17, 570 FULL-SIZE MY 15, CREW XP 1000 & 900 MY 13-17, CREW XP 570 MY 16. CREW DIESEL MY 14-17. CREW

POLARIS® HD 4500 LB. WINCH

(MULTI-MOUNT) (NOT SHOWN)

The convenient multi-mount option allows for front or rear receiver mounting. A handheld remote and aircraft-quality cable allow for safe

and secure operation. Requires Front Receiver Hitch Kit (2878846).

» 2879142

XP 1000 & 900 MY 13-17, XP 570 MY 16, DIESEL MY 14-17, 570 FULL-SIZE MY 15

» 2880096

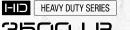
CREW XP 1000 & 900 MY 13-17, CREW XP 570 MY 16, CREW DIESEL MY 14-17, CREW 570 FULL-SIZE MY 15 Recommended to use a bigger battery (4014132) for XP 570 AND CREW 570 FULL-SIZE



FRONT HITCH RECEIVER MOUNT

14-17, 570 FULL-SIZE MY 15, CREW XP 1000 & 900 MY 13-17, CREW XP 570 MY 16, CREW DIESEL MY 14-17, CREW 570 FULL-SIZE MY 15

MID-SIZE 8 570 FULL-SIZE







POLARIS® HD 3500 LB. WINCH

- · 3500 lbs. of pulling capacity
- · Fully-sealed contactor, motor and drivetrain
- 50' of 7/32" high strength steel cable
- Durable corrosion-resistant finish

570 FULL-SIZE MY 16-17, 570/500/ETX MY 15-17, LI-ION EV & EV MY 15-17, CREW 570 MY 15-17, CREW 570 FULL-SIZE MY 16-17

UPGRADE YOUR POLARIS® HD WINCH WITH THESE ACCESSORIES





▲ **REQUIRED** FOR POLARIS® PRO HD & POLARIS® HD WINCH INSTALLATION

POLARIS® WIRELESS WINCH REMOTE

• Up to 50-foot range with LED indicator

· Direct plug and play operation

· Allows for remote operation of Polaris® HD winch

BATTERY CONNECTION CABLES

POWER CONTROLLER

- · Necessary component to connect your accessory busbar to the vehicle battery
- Wires are cut to the precise length of your vehicle to minimize slack » 2879388 | FULL-SIZE » 2879990 | MID-SIZE

Control your winch directly from the shift knob

• Ideal for plowing; puts plow controls in your shifting hand

XP 1000 6 900 MY 13-17, XP 570 MY 16, DIESEL MY 14-17, 570 FULL-SIZE MY 15, CREW XP 1000 8 900 MY 13-17, CREW XP 570 MY 16, CREW DIESEL MY 14-17, CREW 570 FULL-SIZE MY 15

- XP 1000 & 900 MY 13-17, XP570 MY 16, DIESEL MY 14-17, 570 FULL-SIZE MY 15
- » 2879685 | FULL-SIZE CREW CREW XP1000 & 900 MY 13-17 CREW XP 570 MY 16 CREW DIESEL MY 14-17, CREW 570 FULL-SIZE MY 15
- 570/500/ETX MY 15-17, LI-ION EV & EV MY 15-17 » 2880929 | MID-SIZE CREW CREW 570 MY 15-17







SYNTHETIC WINCH ROPE » 2879187

FOR USE ON POLARIS 4500 LB. WINCHES » 2879188

FOR USE ON POLARIS' 6000 LB. WINCHES.

PLOWSYSTEW

DESIGNED FOR EXTREME SNOW REMOVAL

Don't let snow change your plans. Clear a path with a Glacier® Pro Plow System. Ideal for heavy snow removal, the Glacier® Pro Plow System gives you more options for snow removal, including poly blades for a no-stick solution and hydraulic lifts and angle systems for convenient control. And with integrated Lock & Ride" technology, installation is as easy as driving up and clipping it on.

CONVENIENCE

Control blade lift and angle without leaving the cab with the power controller.



MODULAR DESIGN

Choose from winch or hydraulic lift systems and manual or hydraulic angle systems.



NEW PRO ARMOR® WHITEOUT TIRES

CAPACITY

Heavy-duty blades for large-scale snow removal



FOR A LIFT METHOD, CHOOSE BETWEEN: ADD AN ANGLE SYSTEM:

CREATE YOUR FULL-SIZE GLACIER® PRO PLOW SYSTEM

To complete your Polaris® plow system, you will need four com a mount, a push frame, either a winch or hydraulic lift method and a blade.

STEP 2 **SELECT A MOUNT SELECT A FRAME**

GLACIER® PRO » 2879116

GLACIER® PRO TOP SELLER PLOW PUSH FRAME » 2881286

» 2205527

FRAME, AVAILABLE FOR PURCHASE IN CASE OF DAMAGE

GLACIER® PRO TRACK EXTENSION

» 2879871 REQUIRED TO USE GLACIER® PRO PLOW SYSTEM WITH TRACKS

CONFIGURE PLOW

POLARIS° PRO HD

4500 LB. WINCH

POLARIS® HD TOPSELLER

SELECT A LIFT METHOD:

CHOOSE A WINCH

POLARIS® PRO HD 6000 LB. WINCH REPLACEMENT SHEAR PIN » 2881668

TOCK WITH THE PLOW

PLOWING WITH TRACKS?

4500 LB. WINCH » 2881667

OR A HYDRAULIC LIFT

» 2881666

GLACIER® PRO PLOW HYDRAULIC LIFT SYSTEM

» 2879220

STEP 4 **SELECT A BLADE**

GLACIER® PRO PLOW 72" POLY BLADE

resistant blade is best for impact absorption needed for serious

» 2879317

ADD AN ANGLE SYSTEM:

HYDRAULIC ANGLE SYSTEM

provides convenient, in-cab contro

GLACIER PRO PLOW

of the plow blade angle.

» 2879224

GLACIER® PRO PLOW 72" STEEL BLADE

» 2879874

STEP 5 **SELECT ACCESSORIES**

72" STEEL BLADE

72" POLY BLADE

CONTROL FROM THE

COMFORT OF THE CAB Lift and change the angle of the plow blade with the Power Controller.

POWER CONTROLLER

» 2879227

REQUIRED FOR GLACTER PRO PLOW AND ANGLE SYSTEM CONTROLLER 2879224

ADDITIONAL PLOWING ACCESSORIES AT POLARIS.COM/SHOP

CONTROL FROM THE COMFORT OF THE CAB Lift and change the angle of the plow blade with the Power Controller.

XP1000 & 900 MY13-17, XP570 MY16, DIESEL MY14-17, 570 FULL-SIZE MY15, CREW XP1000 & 900 MY13-17. CREW XP570 MY16. CREW DIESEL MY14-17. CREW 570 FULL-SIZE MY15



GLACIER® PRO PLOW SYSTEM

To complete your Polaris® plow system, you will need four components: a mount, a push frame, a lift method and a blade.

STEP 1 **SELECT A MOUNT**

MID-SIZE GLACIER® PRO PLOW MOUNT

STEP 2 **SELECT A FRAME**

MID-SIZE GLACIER® PRO PUSH FRAME » 2880260

REPLACEMENT SHEAR PIN

» 2205527 SHEAR PINS COM STOCK WITH THE PLOW FRAME, AVAILABLE FOR PURCHASE IN CASE OF DAMAGE

STEP 3 **CONFIGURE PLOW**

SELECT A LIFT METHOD:

CHOOSE A WINCH

POLARIS" PRO HD 4500 LB. WINCH

» 2881670

ADD AN ANGLE SYSTEM:

GLACIER PRO PLOW

POLARIS" HD TOP SELLER

HYDRAULIC ANGLE SYSTEM

provides convenient, in-cab control of the plow blade angle

» 2880266 REQUIRES POWER CONTROLLER 2879227

» 2880269 GLACIER® PRO PLOW 66" STEEL BLADE

resistant blade is best for impact

absorption needed for serious snow

SELECT A BLADE

GLACIER® PRO PLOW

66" POLY BLADE

STEP 4

66" POLY BLADE

materials year after year. » 2880268

ADDITIONAL PLOWING

» 2879227

ACCESSORIES AT POLARIS.COM/SHOP

66" STEEL BLADE BEST FOR BIG JOBS YEAR AFTER YEAR

SELECT ACCESSORIES

POWER CONTROLLER

REQUIRED FOR GLACIER PRO PLOW HYDRAULIC ANGLE SYSTEM 2870266

570 FULL-SIZE MY 16-17, 570/500/ETX MY 10-17, LI-ION EV & EV MY 15-17, CREW 570 MY 10-17, CREW 570 FULL-SIZE MY 16-17

MAKE QUICK WORK OF THE SMALLER JOBS

Lock & Ride" technology makes installation as simple as driving up, clipping in the plow system and going on your way. The auto-retracting frame kickstand ensures your plow is at the right height for drive-up attachment or detachment all the time.

- · Reinforced plow frame and pivot box for 40% increased strength
- A versatile plow system with outstanding range of motion
- · Mounting plates are engineered specifically for Polaris® RANGER® models
- · Choose from several blades for snow plowing or versatile snow/dirt capabilities



MAKE YOUR RANGER® THE ULTIMATE WINTER MACHINE





Don't let the cold stop you. Keep warm with a Heated Seat Kit (2879271 or 2882456) and Heated Steering Wheel (2881573).



There aren't many daylight hours during the winter months. Ride into the night with Polaris® or Pro Armor® lighting. See page 70 for more details.



For RANGER® Diesel owners, a Diesel Block Heater (2880826) will provide heat to the engine for sure starting in extremely cold conditions. It also includes a thermostat for auto shut-off to prevent overheating.



CREATE YOUR FULL-SIZE GLACIER® II PLOW SYSTEM

To complete your Polaris® plow system, you will need four components: a mount, a push frame, a lift method and a blade.

STEP 1 **SELECT A MOUNT**

GLACIER° II MOUNT PLATE

STEP 2 **SELECT A FRAME**

GLACIER® II PLOW FRAME POLARIS° PRO HD 6000 LB. WINCH » 2878822 » 2881668

REPLACEMENT SHEAR PIN

AVAILABLE FOR PURCHASE IN CASE OF DAMAGE

» 2205527

» 2881666 POLARIS® HD

STEP 3

SELECT A LIFT METHOD

4500 LB. WINCH

POLARIS® PRO HD

4500 LB. WINCH

STEP 4 **SELECT A BLADE**

GLACIER® II PLOW 72" COUNTY STEEL BLADE

has a tapered design to effectively push large loads of snow or dirt to the side. » 2878848

GLACIER® II PLOW 72" STEEL BLADE

snow or material after year. » 2877736

ADDITIONAL PLOWING ACCESSORIES AT POLARIS.COM/SHOP

72" STEEL BLADE

 $\rm XP1000\,6\,900\,MY\,13-17, XP\,570\,MY\,16, DIESEL\,MY\,14-17, 570\,FULL-SIZE\,MY\,15, CREW\,XP\,1000\,6\,900\,MY\,13-17, CREW\,XP\,570\,MY\,16, CREW\,DIESEL\,MY\,14-17, CREW\,570\,FULL-SIZE\,MY\,15$

LOCK & RIDE

MID-SIZE & 570 FULL-SIZE



To complete your Polaris® plow system, you will need four components: a mount, a push frame, a lift method and a blade.

STEP 1 **SELECT A MOUNT**

GLACIER® II MID-SIZE

» 2879116

STEP 2 **SELECT A FRAME**

GLACIER® II MID-SIZE PLOW FRAME » 2878822

REPLACEMENT SHEAR PIN

SHEAR PINS COM STOCK WITH THE PLOW FRAME AVAILABLE FOR PURCHASE IN CASE OF DAMAGE

STEP 3 **SELECT A LIFT METHOD**

POLARIS" PRO HD 4500 LB. WINCH » 2881670

POLARIS" HD 🚾 3500 LB. WINCH

» 2881669

» 2875370 GLACIER° II PLOW

SELECT A BLADE

60" STEEL RAZOR BLADE

GLACIER° II PLOW

STEP 4

60" STEEL BLADE » 2876626

ACCESSORIES AT POLARIS.COM/SHOP

570 FULL-SIZE MY 16-17, 570/500/ETX MY 15-17, LI-ION EV & EV MY 15-17, CREW 570 FULL-SIZE MY 16-17

ADD REAR TIRE CHAINS & PLOW MARKERS TO YOUR PLOW SYSTEM VISIT POLARIS.COM/SHOP



ADDITIONAL PLOWING

POLARIS.COM/SHOP

60" STEEL BLADE

60" STEEL BLADE

*

PROARMOR

Conquer any terrain with ProArmor® tires. ProArmor® delivers purpose built tires with superior durability and ultimate performance for the environment you ride. Not only that, but they're developed and tested with Polaris Engineers-ensuring the perfect fit and optimal performance mile-after-mile.

BUILT TO PERFORM

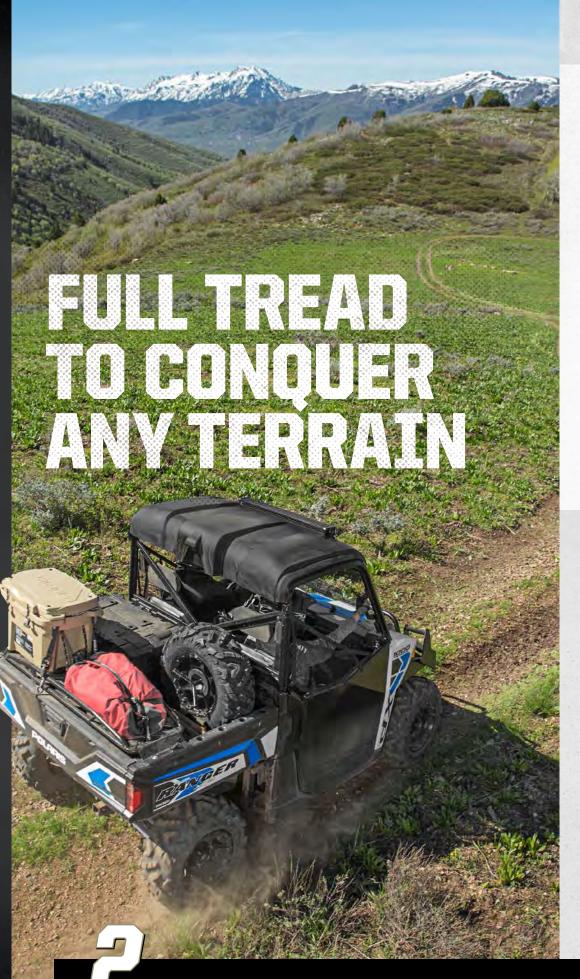
Triple belt sidewalls provide superior durability and resistance to sidewall punctures while increasing load ratings – all without adding weight for optimal performance.





READING TIRES NUMBER BY NUMBER





KNOW YOUR TIRES

TREAD DEPTH

A deeper tread means more grip

A lighter tire makes for improved vehicle performance

PLY RATING Indicates the overall load capability of the tire

Sidewall belts increase resistance to sidewall punctures

LOAD RATING

Tires with higher load ratings car handle more weight



PRO ARMOR® ATTACK

The best all-purpose tire for all season traction in any terrain

· Unique full-face tread design

· Harder durometer lugs promote extended wear, increasing tire life

REAR

26" x 9" R14

26" x 11"x R14

WEIGHT RATING BELTS RATING 28 lbs 910 lbs	
WEIGHT RATING BELTS RATING	
PLY SIDEWALL LOAD	



PRO ARMOR HARVESTER

All-around work horse with tread life of 5.000 miles

Tread nattern designed to withstand anything t the farm yard, to the pastures to the trail. · With 10-Ply it can carry the load day-in and day-o

FRONT/ REAR

FRONT/ RFAR 26R12

27R14 27" x 10" R14 26" x 10" R12 5415965 5415966

XP1000 & 900, XP 570, DIESEI

1,320 lbs



PRO ARMOR® XD-K

26" Kevlar[®] belted tire to tackle any terrain

REAR

· Unique full-face tread design

· Harder durometer lugs promotes for extende wear increasing tire life

FRONT

26" x 9" R12 26" x 11" R12 5415756

2	DEPTH	WEIGHT	RATING	BELTS	RATING
ONT	31.7mm	28 lbs	8	3/1	935 lbs
EAR	31.7 mm	32 lbs		KEVLAR*	1,100 lbs



TERRAINARMOR™ **NON-PNEUMATIC TIRES**

Never get a flat.

- Industry's first non-pneumatic tires built to sustain damamge without comprom funtionality of mobility
- · Polymeric web design can withstand the harshest terrain
- · Kit includes four 8" tires & speedkey kit

· 1 year limited warranty

8" TerrainArmor™ Tire Kit

2880818

ALL FULL-SIZE RANGER®, DIESEL & BRUTUS® MODELS MY 13-14 REQUIRES BALL JOIN UPGRADE KIT 2880928



MUD



PRO ARMOR® DAGGER

From the trails to the pits, this specialist gets you through it all

 Deep, self-cleaning lug and wide tire design for exceptional mud pit performance

· Rounded profile and full lug pattern for on-trail comfort REAR

27" x 11" R14

27" x 9" R14

1.100 Ib 1.170 Ib



PRO ARMOR® WHITEOUT

Extra wide tires for floatation in snow

Tread pattern designed for superior snow traction with limted diagina

· Width to keep your machine on top of the snow

FRONT/RFAR 27" x 14" R14

WHEELS









BEADLOCK RINGS

VooDoo Blue 14" 1522244-619

Machined

White 14" 1522244-133

Indy Red 14" 1522244-293

Orange Crush 14" 1522244-589

ONLY USED ON REBLR WHEELS. BEADLOCK RINGS SOLD









A. BUCKLE ACCENT

Front 14" x 7" | 1522544-266 Rear 14" x 8" | 1522545-266

B. BUCKLE MATTE BLACK

Front 14" x 7" | 1522544-458 Rear 14" x 8" | 1522545-458

C. SHACKLE ACCENT

Front 14" x 7" | 1522546-266 Rear 14" x 8" | 1522547-266

C. SHACKLE MATTE BLACK

Front 14" x 7" | 1522546-458 Rear 14" x 8" | 1522547-458

E. AMPLIFY ACCENT /NEW

Front 14" x 7" | 1522956-266 Rear 14" x 8" | 1522957-266

F. AMPLIFY MATTE BLACK NEW

Front 14" x 7" | 1522956-458 Rear 14" x 8" | 1522957-458

G. SPLIT MATTE BLACK

Front 14" x 6" | 1522542-458 Rear 14" x 8" | 1522543-458

H. SIXR MATTE BLACK

Front 14" x 7" | 1521507-521 Rear 14" x 8" | 1521508-521

I. SIXR LUSTER

Front 14" x 7" | 1521507-410 Rear 14" x 8" | 1521508-410

J. SIXR MACHINED

Front 14" x 7" | 1521507-266 Rear 14" x 8" | 1521508-266

K. REBLR BLACK

Front 14" x 7" | 1522238-458 Rear 14" x 8" | 1522239-458

L. WHITEOUT MATTE BLACK NEW

14" x 10" | 1522958

TIRE & WHEEL SETS (4 WHEELS PER SET)

Using your tire and wheel selection, select your set and order by visiting your local Polaris* dealer or learn more at **Polaris.com.**

PRO ARMOR® TIRES

		ATTACK ALL RANGER* MODELS	ANARCHY XP 1000 6 900 HIGH LIFTER EDITION	DAGGER ALL RANGER* MODELS	HARVESTER 27R14 ALL RANGER* MODELS	WHITEOUT ALL RANGER* MODELS
	AMPLIFY ACCENT	2882390	2882403	2882393	2882388	
	AMPLIFY MATTE BLACK	2882391	2882402	2882392	2882389	
	BUCKLE ACCENT	2881335	2881341	2881337	2882383	
	BUCKLE MATTE BLACK	2881336	2881342	2881338	2882384	
	SHACKLE ACCENT	2881347	2881353	2881349	2882385	
	SHACKLE MATTE BLACK	2881348	2881354	2881350	2882386	
	SIXR Luster	2881359	2881368	2881362		
	SIXR Matte Black	2881360	2881369	2881363	2882387	
	SIXR MACHINED	2881361	2881370	2881364		
	REBLR Matte Black	2881381	2881385	2881383		
	SPLIT MATTE BLACK	2881404		2881405		.4
	WHITEOUT Matte Black					2882382



LUGS

12MM X 1.25 SPLINED LUG NUTS

16 splined lug nuts with wrench

» 2879332

4 splined lug nuts without wrend » 2879331

Splined Lug Wrench

» 2204966

ALL RANGER* FULL-SIZED MODELS



3/8"-24 HEX LUG NUTS

Set of 4 » 2876754

Set of 16

» 2877409

ALL RANGER® MID-SIZED MODELS



REPLACEMENT CAPS

POLARIS® CAPS

» 1521509-410

Matte Black

Luster

» 1521509-521

AMPLIFY, BUCKLE, REBLR, SHACKLE, SIXR, SPLIT, WHITEOUT





PRO ARMOR® CAPS // N=1/1/ Luster

» 5453209-410

Matte Black

AMPLIFY, BUCKLE, REBLR, SHACKLE, SIXR, SPLIT, WHITEOUT

PROSPECTOR PRO® TRACK SYSTEM

- Polaris" exclusive optimized hub geometry that minimizes feedback and eases steering effort
- Flexible lug design for the highest level of deep snow performance by lifting up in deep snow as opposed to
- · Lightweight design with slight weight reduction over Camoplast® kit provides for better flotation, eases steering effort and provides better vehicle control

PROSPECTOR PRO® TRACK MOUNTS

- Install this track system mounting hardware in place of tires and wheels. Tracks sold separately.
- » 2879621

XP 1000 & 900 MY 13-17. CREW XP 1000 & 900 MY 14-17. XP 570 MY 16, CREW 570 FULL SIZE MY15, CREW 570 FULL SIZE MY 15

For year round use, Polaris" recommends the use of Intake Update Kit (2880673) on any MY13-17 RANGER" XP with tracks installed. To keep intake system working optimally, this kit pre-filters out fine snow and dust.

XP 570 MY 14. 570 FULL SIZE MY 15-17. CREW 570 MY 15-17

PROSPECTOR PRO® TRACK

» 2880757

XP 900 MY 13-15, CREW 900 MY 14-15, XP 1000 & 900 NON-EPS MY 16-17, CREW XP 1000 & 900 NON-EPS MY 16-17 500 lb. maximum cargo load with tracks installed.

XP 900 MY 13-15, CREW 900 MY 14-15, XP 1000 & 900 FACTORY EPS MY 16-17, CREW XP 1000 & 900 FACTORY EPS MY 16-17 500 lb. maximum cargo load with tracks installed.

EXTEND YOUR

Extend your ride time with a complete line powerful Polaris® and Pro Armor® lights See what's in front of you, around you and under the body of your ride with our superior lights and lighting systems.

POLARIS ENGINEERED Designed, built and tested with your RANGER, Polaris Engineered lights feature some of the most advanced heat management options, and unmatched durability for the off-road.

PRO ARMOR® Pro Armor® delivers purpose-built lighting with superior durability and ultimate performance.

REFINED DESIGN

- » Maximum heat sink efficiency for lower profile
- » Shatterproof polycarbonate lenses and ultradurable, high-grade 6061 aluminum housing
- » Sealed to be dust- and water-tight; Fully submersible up to 1 meter

ADVANCED TECH

- » Made by Vision-X, a leader in premium
- Next-generation, premium 5-10 Watt CREE® XPG-2 LEDs
- » Up to 90% LED efficiency produces more usable light per watt

EXCLUSIVE OPTICS

- » Holistically designed optics, built from
- Precisely-angled reflectors provide the function of two lights in one by flooding light both down and across your range of view

RUGGED STYLE

DUAL ROW 30" COMBO

- » Big, beefy design
- » Aggressive styling that matches the Pro Armor® brand
- > Unique bezel designs for spot or flood applications

DUAL ROW 10" FLOOD

• 3021 Lumens value

DURABLE CONSTUCTION

- » Oversized, extruded aluminum heat sinks
- » UV Polyester powder-coating and precision cast end panels

DUAL ROW 10" SPOT

• 3062 Lumens value

POWERFUL LEDS

WIRING HARNESSES

electric powered accessories. • Full-Size 2/3 Seat: 2879388 • Full-Size CREW: 2879685 Mid-Size 2 Seat: 2879990 · Mid-Size Crew: 2880929

CHOOSE LED HARNESSES

2 LIGHTS WITH 2 SWITCHES 2 LED Harnesses 2879863

1 LIGHT WITH 1 SWITCH LED Harness 2879863 2 LIGHTS WITH 1 SWITCH

REQUIRED FOR INSTALLATION OF POLARIS S PRO ARMOR LIGHTS

LED Harness 2879863 and Dual Light Harness 2878770

ADD A BATTERY CONNECTION CABLE If you don't have a winch installed add a Battery Connection Cable to ensure there is enough power to run

» 3-5 Watt CREE® LEDs

NEW

CUBE FLOOD

• 1297 Lumens value

- » IP67 Marine-grade rated
- » Isolated PCBs with aluminum substrate

NEW

2882076

CUBE SPOT

• 1259 Lumens value

» Massive and bright ... up to 66 LEDs and 11,000 lumens

35" LED LIGHT BAR

- 9504 Lumens value
- » 2880527

30" LED LIGHT BAR • 7815 Lumens value

» 2881324

13" LED LIGHT BAR

- » 2880530

· 3168 Lumens value

• 1584 Lumens value

- » 2880624

7" LED LIGHT BAR

CANNON LIGHT • 1052 Lumens value

» 2881471 ALL RANGER® MODELS





2" LED LIGHT • 900 Lumens

- » 2878715

REMOTE-OPERATED

· Wirelessly remote controlled, 360° rotating high intensity light · Roof mounted • Weatherproof design · Projects up to 2933-feet

Does not require a LED Light Bar Harness.

SWIVEL LIGHT

» 2881572

ACCENT LIGHTING KITS

RARECOROSOCO CONTINUENTO

- · Kit includes 4 LED pods
- · Durable off-road ready construction that is both dust

COLOR	LIGHTING KIT	SINGLE LIGHT
RED	2880500	2880532
BLUE	2880506	2880533
WHITE	2881119	2881176
GREEN	2882379	2882378

• 11252 Lumens value 2882074



• 5335 Lumens value

2882077

SINGLE ROW 33" COMBO SINGLE ROW 11" SPOT SINGLE ROW 11" FLOOD • 1606 Lumens value 2882313 • 1665 Lumens value 2882078

POLARIS.COM/SHOP

TUNEINAUM ON.

Just because you've got a to-do list that goes on for days doesn't mean you can't enjoy your favorite tunes along the way. Hook up a Dash Mounted Audio Kit sound bar or the Lock & Ride® Pro Fit Premium Audio Roof to listen while you're working on the job site or riding on the trail.





SOUND BAR 4

- · Two midrange/midbass speaker and
- two dedicated tweeters
- · Integrated self-powered amplifier for easy installation
- » 2881230

SOUND BAR 8

- Six midrange/midbass speaker and two dedicated tweeters Integrated self-powered amplifie
- for easy installation
- » 2881465
- ⚠ Requires Battery Connection Cable and Audio Harness for installation. See page 73.

SOUNDBAR ROOF MOUNTS NEW

- · New brackets to mount the MB Audio Bar
- FULL-SIZE: PREMIUM, POLY & CAMO ROOFS: 2/3 SEAT 2882285, 2879979, 2882495 / CREW 2882286, 2880642 MID-SIZE: POLY & CAMO ROOFS: 2 SEAT -Sold separately, Required for Sand Bar Roof Mount



WATERPROOF BLUETOOTH® AUDIO

- · Mounts easily to the handlebars, roll cage or fits in your dashboard storage area
- · Internal LiPo rechargeable battery provides
- » 2880458
- ALL RANGER® MODELS

TECH & ELECTRONICS



POLARIS® INTERACTIVE DIGITAL DISPLAY 2.0

- Exporting capabilities for created tracks and waypoints from the display to USB drive
- · Course up arrow option with rotating background map now available
- · Distance to a selected waypoint shown on the map screen
- · Automatic day/night brightness change based on time of day and day of year
- · New riding screen with increased visibility to important diagnostics, gear indicator enlarges on gear change
- High resolution, 4.3" full color LCD display
- · Bluetooth" connectivity allows you to pair your smart phone and check missed calls, text message, battery life and signal strength
- GPS Connectivity offers exact location information including elevation. latitude/longitude and compass bearings

XP 1000 6 900 MY 13-17, XP 570 MY 16, DIESEL MY 14-17, 570 FULL-SIZE MY 15, CREW XP 1000 6 900 MY 13-17, CREW XP 570 MY 16, CREW DIESEL MY 14-17, CREW 570 FULL-SIZE MY 15

Requires RANGER* install kit (2880567)

Extension Harness required for CREW (2413116)

REVERSE CAMERA ACCESSORY

XP 1000 6 900 MY 13-17, XP 570 MY 16, DIESEL MY 14-17, 570 FULL-SIZE MY 15, CREW XP 1000 6 900 MY 13-17, CREW XP 570 MY 16, CREW DIESEL MY 14-17, CREW 570 FULL-SIZE MY 15

POLARIS® INTERACTIVE DIGITAL DISPLAY INSTALL KIT

- · Includes all new instrument panel, necessary mounting hardware, wiring harness, etc. to install the Polaris' Interactive Digital Display
- XP1000 6 900 MY 13-17, XP 570 MY 16, DIESEL MY 14-17, 570 FULL-SIZE MY 15, CREW XP 1000 6 900 MY 13-17, CREW XP 570 MY 16, CREW DIESEL MY 14-17, CREW 570 FULL-SIZE MY 15

WIRING HARNESSES REOUIRED FOR INSTALLATION OF AUDIO ACCESSORIES

ADD A BATTERY CONNECTION CABLE

BATTERY CONNECTION CABLES

- Necessary component to connect your accessory busbar to the vehicle battery
- · Wires are cut to the precise length of your vehicle to
- » FULL SIZE | 2879388
- XP 1000 & 900 MY 13-17, XP 570 MY 16, DIESEL MY 14-17, 570 FULL-SIZE MY 15 » FULL SIZE CREW | 2879685
- CREW XP 1000 6 900 MY 13-17, CREW XP 570 MY 16, CREW DIESEL MY 14-17, CREW 570 FULL-SIZE MY 15 » MID SIZE | 2879990
- 570/500/ETX MY 15-17, LI-ION EV & EV MY 15-17
- » MID SIZE CREW | 2880929

CREW 570 MY 15-17

CHOOSE A AUDIO HARNESS

DASH MOUNTED AUDIO KIT HARNESS

- » 2882167
- ALL RANGER MODELS

SOUND BAR AUDIO HARNESSS

» 2882280 ALL RANGER® MODELS

AUXILIARY BATTERY KIT

- · Recommended to use up to two batteries
- » 2880555
- EV MY 15-17 » 2879031
- EV MY12-14
- Requires 4010630 Battery Up To Two Batteries

EV OUICK CHARGING KIT

» 2880556 EV MY 15-17



DIESEL BLOCK HEATER

- · Provides heat to the engine for sure starting in extreme cold
- Includes thermostat for auto shut-off to prevent overheating

DIESEL MY 14-17, CREW DIESEL MY 14-17

SPEEDKEY

XP 1000 & 900 MY 13-17, XP 570 MY 16, DIESEL MY 14-17, 570 FULL-SIZE MY 15, CREW XP 1000 6 900 MY 13-17, CREW XP 570 MY 16, CREW DIESEL MY 14-17, CREW 570 FULL-SIZE MY 15, 570/500/ETX MY 15-17. LI-ION EV & EV MY 15-17. CREW 570 MY 15-17



EPS (ELECTRONIC POWER STEERING) KIT · Enjoy smooth, responsive automotive quality power

- steering

XP 1000 & 900 MY 13-17, XP 570 MY 16, DIESEL MY 14-17, 570 FULL-

- 570 MY 15-17, CREW 570 MY 15-17
- » 2879259

POLARIS.COM/SHOP

When your RANGER® demands the very best, look no further than PS-4 oil from Polaris°. Engineered for wear protection, PS-4 gives you the power to keep riding in any condition.

FOR THE LIFE OF YOUR RIDE

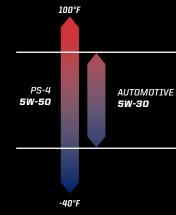
GREATER VISCOSITY RANGE

OIL

AUTOMOTIVE


b-Sd

POLARIS®




- Industry-leading viscosity range
- 5W provides optimal cold-start protection • 50 provides maximum film strength in high-heat, high-stress conditions

24% **BETTER WEAR PROTECTION**



- · Anti-wear additives bond to critical motor internals for wear prevention
- High detergency prevents sludge & carbon buildup

19%



- Full synthetic base stock
- · Low volatility keeps oil in the crankcase

POLARIS ENGINEERED PS-4 OIL CHANGE KIT FULL SYNTHETIC 5W-50 PS-4 OIL CHANGE KIT

» 2879323

POLARIS ENGINEERED LUBRICANTE ENGINEERED PS-4 EXTREME DUTY OIL CHANGE ORV MAINTENANCE KIT 4-CYCLE ENGINE OIL PS-4 EXTREME DUTY - 1 QUART PS-4-1 QUART **ORV MAINTENANCE KIT** PS-4 EXTREME DUTY OIL CHANGE KIT

PS-4 EXTREME DUTY - GALLON

TOP 3 MAINTENANCE TIPS

PS-4 - GALLON

MONTHS WITH PS-4 OR PS-4 EXTREME DUTY

*PERFORM BREAK-IN OIL CHANGE AT 25 HOURS

- 1. CHANGE ENGINE OIL EVERY 100 HOURS OR 6 2. CHANGE DRIVE TRAIN FLUID EVERY 100 HOURS OR 12 MONTHS WITH THE ORV MAINTENANCE KIT, PER VEHICLE MANUAL
- 3. VISUALLY INSPECT COOLANT, FUEL FILTER, AIR FILTER AND BELTS REGULARLY.

POLARIS.COM/SHOP

FOR MORE INFORMATION AND PRODUCTS VISIT: **POLARISLUBRICANTS.COM**

2017 POLARIS RANGER® ACCESSORIES & GARAGE

FOR THE LIFE OF YOUR RIDE

Polaris Engineered Parts™ are rigorously tested, developed specially for your machine and optimized for peak performance. Everything from parts and lubricants, to tool chests and generators-Polaris® has all of the highest-quality products to keep your off-road vehicle running at peak performance.

> CHECK OUT OUR **PARTS FINDER ON POLARIS.COM** FOR EASY PARTS LOOK-UP. PARTS IDENTIFICATION, VIEWS OF ASSEMBLIES AND MORE!







- **BATTERY**



- Features sintered metallic pads to ensure optimal performance at extreme operating temperatures



- Tested and validated by Polaris Engineers to meet the

RAMPS

ALUMINUM ARCHED LOADING RAMPS

» 2875384 | 76" x 12"



LIGHTWEIGHT TRI-FOLD RAMPS

» 2875385 | 76" x 51"



TRAILERING



TRAILERING COVER

» 5880635

570 MY 15-17, ETX MY 15-16, EV MY 15-17, EV LI-ION MY 17

- » 2880633
- CREW 570 MY 15-17, CREW XP 1000 8 900 MY 14-17. CREW DIESEL MY 15-17
- » 2879407-067
- XP 1000 6 900 MY 13-17, 4X4, XP, HD MY 09-13, 4X4, XP, 2X4 MY 05-08, XP 570 MY 15-16, DIESEL MY 15-17

2" RECEIVER HITCH

CLEANING PRODUCTS

PRE-TREAT

MUD SHIELD™ PRE TREATMENT

NEVER RUST SPRAY

CLEAN

XP WASH"

» 2830203

XP SPRAY WASH"

» 2830202

GLASS CLEANER

» 2830439

ALL PURPOSE CLEANER

» 2830205 | 16 oz.

HD CLEANER & DEGREASER

- » 2830418 | 1 gal. » 2830420 | 5 gal.

VEHICLE & EQUIPMENT WASH

- » 2830417 | 1 gal
- » 2830422 | 5 gal.

ALL PURPOSE CLEANER PLUS

- » 2830414 | 1 gal.
- » 2830416 | 5 gal

SHINE

SHINE POLARIS® POLISH



BATTERY CARE

BATTERYMINDER® 2012 AGM - 2-AMP

» 2830438 I

BATTERYMINDER® EZ CONNECT

» 2830411 I

BATTERYMINDER® 12' CABLE

» 2830410 |

BATTERYMINDER® RING TERMINAL » 2830437 |

BATTERYMINDER® SPLITTER

» 2830409 |

JUMPSTARTER BATTERY PACK

- Includes: Storage Case, Smart Jumper Cables, Car Charger, Wall Charger, Quick Start Guide · 12.000 mAh Capacity
- · Two 5V/2.1A USB Outputs
- · 200 Lumen Flashlight
- · Digital Battery Life Monitor
- 1 year limited warranty » 2830495 I



POLARIS® 41" 11-DRAWER

ROLLER CABINET

POLARIS® ROLLER TOOL **CABINETS & CHESTS**

- Raise and release drawer pulls keeps drawers secure when moving
- · Drawers use roller bearing glides
- Full width wrap-around aluminum
- Tubular theft proof lock and keys

PELARIS®

GENERATORS

P#LARIS POWER

Powerful, portable, durable. These digital inverter generators are built to match your outdoor lifestyle, and are tested to the same rigorous standards as every Polaris® product.

POLARIS POWER® INVERTER GENERATORS

1000 WATT - P13GDGANA 2000 WATT - P13GDGBNA

POLARIS POWER

For more information visit PolarisPower.com

LIFTS/CREEPER

- Raises vehicle up to 32 inches to make repairs and maintenance faster and easier
- » 2830425 | 2300 LBS » 2830424 | 1250LBS

POLARIS®X3 CREEPER

- cement floors
- » 2830429 | BLACK



POLARIS® VEHICLE LIFT

- · Get fast, easy access to the underside of your vehicle with this handy lift
- · Manual or pneumatic operation has

POLARIS® VEHICLE LIFT ATTACHMENTS

» 2830428 | RZR°/RANGER°

- Three positions: flat position, 45-degree angle or seated work stool
- · Helps you maneuver any repair with ease
- Stay dry and warm-away from cold, wet
- · Easily stores away when not in use



SHOP PRODUCTS



POLARIS® MAGNETIC PARTS TRAY » 2830432 | SILVER



POLARIS® 12"HI-TORQUE RATCHETING DRIVER

» 2830434 | BLACK/BLUE



GREASE GUN KIT » 2871312 | SILVER



POLARIS® LED POCKET FLASHLIGHT » 2830436 | BLACK



POLARIS® 33" TELESCOPIC MAGNET » 2830435 | BLACK



POLARIS® HEAVY DUTY **SCRUBBER WIPES - 90CT** » 2830441



POLARIS® SHOP TOWELS

» 2830440 | 64 CT

» 2830403 | 200 CT REFILL

POLARIS 72" ROLLER CABINET AND WATER

- · Patented Quick Release" drawer pull attaches across the drawer front for a sturdier, more secure handle
- · Industrial Strength 12-gauge steel frame gives heavy duty support
- · 2 extra-deep drawers allow storage of large and bulky
- 3 extra-long drawers provide storage for tools of all · Load capacity: 100-200 lbs. per drawer

Heavy duty casters load rated 900 lbs.

per caster » 2830492 | 72"W x 25"D x 47"H Tools not included.



POLARIS® 41" PORTABLE WORKSTATION

POLARIS® 30" PORTABLE WORKSTATION

· 41" W x 21½" H x 17½" D

· 30%" W x 20%" H x 17%" D

2830430 | SILVER

POLARIS® HAND

2830431 | SILVER

Hangs from fence rail of roller

POLARIS® POWER TOOL

TOOL CADDY

2017 POLARIS RANGER® ACCESSORIES & GARAGE

POLARIS® 41" STANDARD

• 40%" W x 20%" H x 19%" D » 2830450 | HIGH GLOSS FINI

POLARIS® 30" 5-DRAWER

» 2830406 | TEXTURED FINISH

ROLLER CABINET

· 30%" W x 41" H x 20%" D